Green Chemistry



View Article Online

CRITICAL REVIEW



Cite this: DOI: 10.1039/c5gc01066g

Thermal properties of lignin in copolymers, blends, and composites: a review

Sanghamitra Sen,^a Shradha Patil^a and Dimitris S. Argyropoulos*^{a,b}

The need for renewable alternatives to conventional petroleum based polymers has been the motivation for work on biobased composites, blends and materials whose foundations are carbon neutral feedstocks. Lignin, an abundant plant derived feedstock and waste byproduct of the cellulosic ethanol and pulp and paper industry, qualifies as a renewable material. Despite the fact that it is often difficult to blend lignin with other polymers due to its complex structure and reactivity, published research over the past decades, has focused on issues such as lignin miscibility with other polymers, the thermal and mechanical strength behavior of its copolymers and its fractions as well as efforts at tuning its thermal properties *via* chemical modifications and other means. As such, this study attempts to offer a comprehensive overview that largely discusses the importance of these processes with the aim of finding an effective, cost efficient and environmentally friendly means that may allow the utilization of this important and largely ignored biopolymer.

Received 19th May 2015, Accepted 12th June 2015 DOI: 10.1039/c5gc01066g

www.rsc.org/greenchem

^aDepartments of Chemistry and Forest Biomaterials, North Carolina State University, Raleigh, North Carolina 27695-8005, USA. E-mail: dsargyro@ncsu.edu;

Fax: +(919) 515-6302; Tel: +(919) 515-7708

^bCenter of Excellence for Advanced Materials Research, King Abdulaziz University, Jeddah, Saudi Arabia

Introduction

Organic macromolecules of high molecular weight, which can be easily deformed into any new form when subjected to heat and pressure, are known as plastic or plastic material.¹



Sanghamitra Sen

Dr Sanghamitra Sen earned her Ph.D. in Polymer Chemistry from Virginia Tech in 2011. During graduate studies, Sanghamitra's research interest has been the synthesis of fluoropolymers. After completion of her Ph.D. she joined North Carolina State University and started working as a postdoctoral research fellow under the supervision of Prof. Dimitris S. Argyropoulos focusing on the chemical modification of natural polymers (cellulose

and lignin) to create thermoplastic materials and study their physical properties. Currently she works as a research fellow at the University of Akron concentrating on the synthesis of polymeric biomaterials for targeted drug delivery applications.



Dr Shradha V. Patil graduated with M.Sc. from the University of Pune in 2006 with a major in organic chemistry. Immediately after this, she joined the drug discovery facility of a CRO, Sai Life Sciences Ltd, Pune, India, as a research chemist and worked on the design and synthesis of new drug intermediates. She joined the Chemistry Ph.D. program in August 2008 at Virginia Polytechnic Institute and State University under the super-

Shradha V. Patil

vision of Prof. James M. Tanko with a focus on free radical mediated green approaches to C-H bond functionalization. After finishing her Ph.D. in April 2013, she has worked as a postdoctoral researcher at Virginia Tech with Prof. Harry W. Gibson (Synthesis of donor-acceptor conjugated macromolecules for organic solar cells) and later at North Carolina State University with Prof. Dimitris S. Argyropoulos (Chemical modifications on biomaterials). In other words, any polymer material that is capable of moulding under pressure and high temperature is considered as a plastic material. Resins are the basic binding materials in plastics which undergo condensation and polymerization reactions during their preparation.

There are two major classes of polymers based upon their behaviour when exposed to heat; thermoplastics and thermosets. Thermoplastic polymers are the materials that can be softened into a mobile liquid upon the application of heat and return to its solid state when cooled.² As such, these polymers are generally subjected to injection moulding and extrusion to transform the raw materials to end products.

Thermoplastic polymers can be repeatedly softened and reshaped upon the application of heat.^{3–5} These polymers are categorized by configuration of the polymer chains into two types, random state (amorphous) and ordered state (crystalline) (Fig. 1).⁶ The distinct properties of thermoplastic polymers include high impact resistance, high reform ability, and ease of recyclability.⁶

In contrast to thermoplastic polymers, thermoset polymers are usually malleable before curing that transform into an insoluble infusible three-dimensional cross-linked structure after curing. Thermosets typically are cured and moulded into shape, used as binders and are not recycled as easily.⁷

The properties of thermoset resins/polymers include excellent resistance to solvents and corrosives, resistance to heat



Dimitris S. Argyropoulos

Dr Dimitris S. Argyropoulos is a Professor of Chemistry with the departments of Forest Biomaterials and Chemistry at North Carolina State University. In addition, he is affiliated as a Finland Distinguished Professor of Chemistry with the Department of Chemistry at the University of Helsinki in Finland and as a visiting Distinguished Professor with the Center of Excellence for Advanced Materials Research, Jeddah, Saudi Arabia.

Dr Argyropoulos received his Ph.D. in Organic Chemistry from McGill University in Montreal, Canada, where he also served as a PAPRICAN (Pulp & Paper Research Institute of Canada) professor with the Chemistry Department. He is a Fellow of the International Academy of Wood Science and a Fellow of the Canadian Institute of Chemistry, and he serves as an editor and/or is on the editorial boards of five scientific journals. He has served as the Division Chair and Secretary of the Cellulose and Renewable Materials of the American Chemical Society. The work of his group focuses on the organic chemistry of wood components and the development of novel analytical methods and new chemistries for transforming the carbon present in our trees toward producing valuable chemicals, materials, and energy.

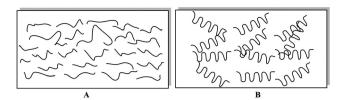


Fig. 1 Morphologies of thermoplastic polymers: (A) random state (amorphous) and (B) ordered state (crystalline).

and high temperature, fatigue strength, tailored elasticity, excellent adhesion, and excellent finishing (polishing, painting, *etc.*)

Lignin, a natural polymer

Lignin is the most abundant natural substance composed of aromatic moieties and the second most abundant natural polymer on earth after cellulose.^{8,9} This three-dimensional amorphous polymer is primarily found in the vascular plant cell walls in a way "cementing" the cellulose and hemicellulose together. Lignin helps the cell wall and fibres within to transport water and nutrients, protects them from microbial attack, and provides mechanical support.^{10,11} It comprises about 30% of the mass of softwoods and 20–25% of hardwood trees.¹²

Chemical structure of lignin

The structural unit of lignin is mainly composed of phenyl propane (C_6 - C_3) units along with phenolic hydroxyl and methoxy substitutions in varying amounts depending on the botanical source of the material. Mainly, three different types of phenyl propane monomer units (also known as monolignols) are present in the lignin backbone. These are namely *para*-coumaryl alcohol, coniferyl alcohol, and sinapyl alcohol, which comprise *p*-hydroxyphenyl (H), guaiacyl (G), and syringyl (S) residues in this natural polymer respectively (Fig. 2).¹²⁻¹⁵

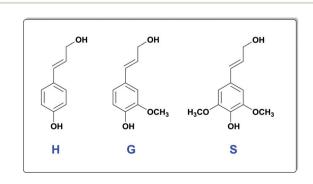


Fig. 2 Building blocks of lignin *p*-hydroxyphenyl (H), guaiacyl (G) and syringyl (S) residues.

View Article Online Critical Review

Softwood lignin (mainly obtained from gymnosperms) is generally composed of more than 95% of G units. Hardwood lignin (mainly obtained from angiosperms) is mainly composed of G and S units in varying amounts,^{16–18} whereas straw, grass and other monocots are mainly composed of H, G, and S units.^{10,18} The other functional groups present in lignin are aliphatic-hydroxyls, carbonyls and carboxyls in varying amounts depending on its origin.¹⁹ The various phenyl propane (C₆-C₃) units of lignin are connected by β -O-4, 5–5, β -5, 4-O-5, β -1, dibenzodioxocin, and β - β linkages.²⁰⁻²⁴ Softwood lignins show comparatively higher glass transition temperatures (T_{g}) between 138 and 160 °C) most likely due to higher amounts of intermolecular hydrogen bonds and a greater abundance of a condensed structure while hardwood lignins show a comparatively lower $T_{\rm g}$ range ($T_{\rm g}$ between 110 and 130 °C).²⁰ All the reported T_gs were measured under dry conditions as moisture acts as a plasticizer and changes the T_{g} of lignin.

Classification of lignin based on the extraction procedure

The physical and chemical properties of lignin are highly dependent on the pulping process that is used to extract it from the lignocellulosic material. In subsequent parts of this review, we will discuss about lignins obtained via the application of different mechano-chemical routes. Overall, it is meaningful to briefly discuss the differences in the properties of this natural polymer as a function of the extraction procedure. Kraft lignin (KL) is the poly-dispersed, branched, phenol rich polymeric material obtained from the native lignin by the kraft (sulphate) pulping process. KL constitutes about 85% of the world's lignin production.^{25,26} Due to the pulping process, the chemical structure of KL changes dramatically from the native one. It has higher amounts of phenolic –OHs due the breakage of the β -aryl bonds while condensed C-C bonds in it increase with the duration of pulping time.²⁶ Under certain conditions KL dissolves in water and its $T_{\rm g}$ varies between 124 and 174 °C.^{20,27} Lignosulfonates are obtained as a by-product from the sulphite pulping process.²⁸ These are mainly water-soluble polyelectrolytes containing large amounts of HSO3⁻ and SO3²⁻ anions. As such, lignosulfonates are soluble in water and have a very broad molecular weight distribution (the highest among the lignin obtained by the various pulping processes).^{26,29} Soda lignin is mainly obtained from the soda (a sulfur free technique) or soda-anthraquinone pulping process of annual plants such as flax, straw and some of the hardwoods. Its $T_{\rm g}$ varies between 150 and 155 $^{\rm o}{\rm C.}^{30}$ As such, soda lignin is closer to the native lignin with respect to its chemical composition compared to KL or lignosulfonates.^{26,31,32} Organosolv lignin (OSL) is obtained by pulping processes that use organic solvents (ethanol, acetic acid, formic acid) and water.^{26,33} During this process, lignin is separated based on its solubility in a particular solvent. As OSL is obtained by a comparatively mild procedure, it is able to maintain higher homogeneity and

chemical resemblance to the native lignin. These materials have lower molecular weight distributions, polydispersity, and lower solubility in water compared to the lignin obtained by other pulping processes.^{34,35} OSLs are reported to have comparatively lower T_g ranging between 91 and 97 °C.^{20,27} During the steam explosion pulping method, lignin is separated from the cellulosic material by the application of steam under high pressure (16–34 kg cm⁻²) at a temperature range of 200–240 °C in a closed reactor.³⁶ "Steam-exploded lignins" generally show T_g in the range of 113–139 °C.²⁰ Corn stover lignin obtained during the cellulosic ethanol production is reported to have a high T_g of around 200 °C.³⁷

Thermal properties of lignin

Lignin is moderately stable at elevated temperatures due to its highly aromatic backbone. Previous reports have shown that upon heating during thermogravimetric analysis (TGA) under a nitrogen atmosphere, KL suffers a major mass loss (about 40%) between 200 and 600 °C. The maximum mass loss is observed around 400 °C.³⁸ It is reported that about 15% of the mass loss is observed below 300 °C. Fenner and Lephardt reported that the weight loss of softwood kraft lignin (SKL) between 150 and 300 °C is attributed to the elimination of formic acid, formaldehyde, carbon dioxide, sulfur dioxide, and water resulting from the degradation of the phenylpropane side chains at elevated temperatures.39 However, it is also observed that upon an oxidative pre-treatment followed by heating around 200-300 °C for 30-60 min prior to the TGA analysis, the thermal stability of lignin improves substantially and the TGA traces then show less than 10% weight loss below 300 °C. This is attributed to the incorporation of oxygen into lignin in the form of carbonyl groups during heating in the presence of air. The incorporation of oxygen balances out the elimination of the volatile materials. As a result, no significant weight loss is observed below 300 °C.^{38,40}

Generally, lignin has a very interesting thermal behaviour and can act as a thermoplastic as well as a thermoset material. It behaves as a thermoplastic due to its chemical structure and intra- and inter-molecular hydrogen bonds⁴¹ but occasionally lignin's poor flow properties prevent its use as a thermoplastic.42 Therefore, to improve the flow properties of this natural polymer it is often blended or copolymerized with other synthetic polymers so that the resultant material can be used as a thermoplastic material.⁴¹ On the other hand, it has been found that at elevated temperatures, lignin forms cross-linked structures and behaves as a thermosetting material.41,43,44 Argyropoulos et al. have reported this behaviour and showed that at elevated temperatures, SKL undergoes radical initiated self-polymerization leading to a dramatic increase in its molecular weight. They also showed that when SKL is heated at 20 °C above its T_g (at 173 °C, T_g = 153 °C) for 20 min under a nitrogen atmosphere, it shows a large increase in its molecular weight. Continuing the heating for 30 min makes the material insoluble in common organic solvents (THF, DMSO, acetone)

Published on 12 June 2015. Downloaded by North Carolina State University on 02/07/2015 11:16:18.

most likely due to the creation of three-dimensional cross-linked structures.⁴³

Pucciariello *et al.* showed that the DSC traces (obtained by heating from 60 °C to 200 °C at the rate of 20 °C min⁻¹) of lignin obtained from straw through steam explosion showed a distinct endotherm around 161 °C in the first cycle of heating, which was attributed to the T_g of the natural polymer by the authors.⁴⁰ However, in the second cycle of heating they did not find any endotherm up to 200 °C. The disappearance of T_g in the second cycle is only possible if lignin undergoes self-polymerization and crosslinking during the first cycle of heating within the DSC instrument.

Although lignin has structural benefits and natural abundance that makes it a well-deserved contender for commercial applications, its thermal instability confines its proper use. This is probably one of the reasons why only 2% of the lignin obtained from the pulp and paper industry is at present commercialized.¹⁹

In this article we aim to clarify how the incorporation of lignin in a synthetic polymer (in the form of copolymers, blends, and composites) modifies the thermal properties of the end products. As shown in Fig. 2, lignin possesses an aromatic rich polymeric structure having different types of functional groups, especially the phenolic hydroxyl groups, which can be further exploited for lignin functionalization as well as for lignin chain extension to obtain higher molecular weights. Additionally, each year a large amount of lignin is generated as a by-product from the pulp and paper industry worldwide. The United States alone produces 25×10^6 tons (imperial) of KL every year.45 Due to its aromatic chemical structure and natural abundance, lignin offers tremendous commercial opportunities for modern day applications as an alternative source of aromatic polymeric precursors, polymers and energy. Moreover, lignin is biodegradable when it comes in contact with various microorganisms.^{12,46-48} Consequently, either lignin itself or lignin-based polymers have the potential to be used as green alternatives to petrochemical based polymers. There are numerous reports available showing the use of lignin along with other synthetic polymers for making blends, composites, or copolymers keeping its financial advantages in mind.

Thermal properties of lignin copolymers, blends and composites

Lignin copolymers

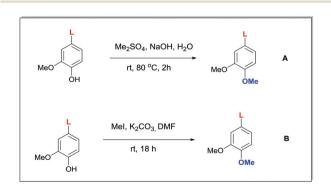
One of the approaches to make value added compounds from lignin is its copolymerization with synthetic polymers.⁴⁹ As such, it is worthwhile to discuss the effect of derivatization on the thermal properties of the polymer. This, in general, affects its T_g since it functions as an internal plasticizer.³⁴

Alkylation and alkoxylation

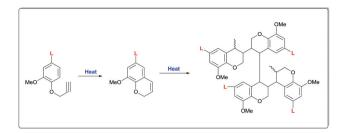
Alkylated or alkoxylated lignins are comparatively easier to synthesize, purify, and characterize.³⁴ Due to the presence of a very large amount of phenolic hydroxyl groups especially within the structure of technical lignins *i.e.* kraft *etc.*, alkylation or alkoxylation can be effortlessly carried out stoichiometrically through nucleophilic aromatic substitution reactions (S_NAr). As such these are well-acknowledged derivatization reactions to produce lignin ethers and hydroxyalkyl lignins respectively with the latter having the potential to be used as a pre-polymer for lignin based polyurethane synthesis reacting with diisocyanates.⁵⁰ However, like other polymers, these derivatizations work as an internal plasticization for lignin and its effect on the T_g of the natural polymer is very evident.

The major part of the alkylated lignin is used to prepare polymer blends mixing with synthetic polymers which will be discussed in subsequent parts of this review. However, there are a few research papers where the thermal properties of the natural polymer derivatives are studied by themselves which show that the methylation (Scheme 1) reduces the T_g of the SKL as anticipated. The T_g of an unsubstituted SKL (153 °C) reduces to 128 °C upon complete methylation since the intramolecular hydrogen bonds get eliminated after complete derivatization.^{43,51} Moreover, alkylation completely removes the possibility of radical initiated self-polymerization of the KL, making it an important step for commercial processing of this natural polymer.⁴³

Recently, Sen et al. reported a green method for KL methylation using benign dimethyl carbonate. This study also shows reduction of the T_{g} of the KL as a function of lignin methylation. It is worth mentioning here that the authors reported the methylation of both aliphatic and aromatic hydroxyl groups.⁵² Similarly, the method of propargylation of hydroxyl groups in lignin introduces additional unsaturated moieties into the polymer structure which can further react with each other upon heating, leading to a cyclized product. The decomposition temperature (measured by TGA) of the propargylated lignin increases significantly compared to the underivatized polymer and it increases further with the increase in the degree of propargylation.⁵³ The DSC traces of the propargylated SKL showed a large exotherm between 140 and 250 °C, which was attributed to a Claisen rearrangement reaction followed by thermal polymerization of the propargyl aryl ether



 $\mbox{Scheme 1}$ Methylation of lignin using (A) dimethyl sulfate and (B) methyl iodide. 42,50



moiety of the propargylated lignin samples as shown in Scheme 2. Hence the improvement in the thermal stability observed in the TGA experiment is also due to the formation of chain extended polymers obtained at elevated temperatures.⁵³

Several years ago, Kelley and co-workers synthesized hydroxypropyl lignin and chain extended hydroxypropyl lignin by reacting both OSL and KL with one equivalent and excess propylene oxide respectively. These pre-polymers were further used for the synthesis of lignin-based polyurethanes.^{54–57} However, before crosslinking with amines, the authors investigated the thermal properties of the chain extended lignin. They determined the T_g of the copolymers by heating them between -80 °C and 120 °C and observed that irrespective of the type of lignin used, the T_g s of the copolymer decreased with an increase in the polypropylene content.^{55,56} The reduction in the $T_{\rm g}$ is also in agreement with $T_{\rm g}$ s theoretically calculated by the Gordon–Taylor equation (Chart 1B).⁵⁸ Comparatively, simple structured propylene oxide segments seem to offer flexibility in the complex lignin structure by increasing its segmental mobility. This can also be observed in the reduction of the $T_{\rm g}$ of the copolymer. Furthermore, the large amounts of phenolic hydroxyl groups present in pure lignin contribute towards its higher $T_{\rm g}$ through the formation of intra-molecular hydrogen bonds, thereby creating a physically cross-linked structure.

However, after the alkoxylation reaction, the phenolic hydroxyl groups were converted to less acidic secondary aliphatic hydroxyl groups, which eventually reduced the extent of intra-molecular hydrogen bonding and thereby reduced the T_{g} .

Efforts at the synthesis of wheat straw soda lignin based hydroxypropylated lignin were reported by Ahvazi and coworkers.⁵⁹ In that study, the authors reported two different approaches to synthesize lignin-based polyols (Scheme 3). In the first method, they studied reactions of lignin with maleic anhydride (1:10 mol ratio) to synthesize the corresponding polyesters. In these reactions almost 67% of the hydroxyl groups of the lignin (including the aliphatic and phenolic) were reported to have reacted with maleic anhydride as confirmed using quantitative ³¹P NMR spectroscopy.⁵⁹ As anticipated the amount of carboxyl groups was reported to increase after the esterification reaction. These prepolymers were further reacted with propylene oxide to synthesize the corresponding polyols as shown in Scheme 3.

$$T_{gm} = \frac{w_1 T_{g1} + k w_2 T_{g2}}{w_1 + k w_2} + \frac{A w_1 w_2}{(w_1 + k w_2)(w_1 + b w_2)(w_1 + c w_2)^2}$$

$$k = \frac{A c_{p2} - w_1 \delta c_p^l}{A c_{p1} - w_2 \delta c_p^2}, A = \frac{-\chi R (T_{g1} - T_{g2}) c}{M_1 \Delta c_{p1}}$$

Where $T_{gm} = T_g$ of the binary polymer blend, w_i = the weight fraction of the ith component, T_{gi} = the T_g of the ith component, $b = M_2/M_1$ (M_i = molecular weight per chain segment of polymer i), $c = \rho_1/\rho_2$ (ρ_1 = density of the ith polymer) c_{pi} = isobaric specific heat of the ith component, $\Delta cpi = (c_{pi}^l - c_{pi}^g)$ at T_{gi} where 1 and g denotes the liquid and the gas phase respectively.¹⁴¹ However, the intermolecular interactions of the polymers strongly control the T_g of the blend. According to Lu Weiss equation, a negative deviation from linearity is an indication of weak specific intermolecular interaction.¹⁴¹ In this case the k value is greater than the value of A. As such the Lu Weiss equation can be simplified as shown below which is known as the Gordon-Taylor equation.⁵⁸

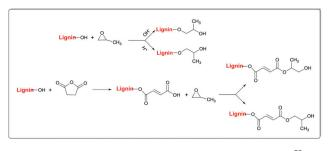
$$T_{gm} = \frac{w_1 T_{g1} + K w_2 T_{g2}}{w_1 + K w_2}$$

where $K = k + A/(T_{g2} - 1)$. Here K is designated as a measure of intermolecular interaction between the polymer molecules. On the other hand, when the constituent polymers show strong intermolecular interaction A is much larger than k, b and c. Thus Lu Weiss equation can be approximated as shown below which is known as Kwei's equation.¹⁴²

$$T_{gm} = \frac{w_1 T_{g1} + k w_2 T_{g2}}{w_1 + k w_2} + A w_1 w_2$$

where $k = \frac{\Delta c_{p_2}}{\Delta c_{p_1}}$ and A denotes the measure of intermolecular interaction of the polymers. As such a single composition dependent T_g of the blend signifies the miscibility of the polymers at a molecular level.¹⁴³

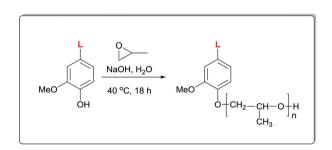
Chart 1 (A) Lu–Weiss equation, (B) Gordon–Taylor equation and (C) Kwei's equation.



Scheme 3 Hydropropylated lignin synthesis reported by Ahvazi.⁵⁹

Typically 46% of the total hydroxyl groups were seen to remain unreacted after reaction with propylene oxide. The initial esterification was shown to improve the compatibility of the lignin with the polyols. The T_{g} of the starting lignin (104.39 °C) was reported to reduce after reacting it with maleic anhydride (89.22 °C) mostly because of the destruction of intra- and inter-molecular hydrogen bonds. This was seen to further decrease upon reaction with propylene oxide, making the $T_{\rm g}$ of the end product as low as 59 °C. Although the reaction with propylene oxide introduced new secondary aliphatic -OHs in the copolymer capable of forming hydrogen bonds, their strength was much lower than the initial phenolic -OHs (as phenolic -OHs are more acidic than aliphatic -OHs). Moreover, the introduction of alkyl chains increased the segmental mobility of the polymer, which was reflected in further reduction of the T_{g} . During an alternative approach, lignin was directly treated with propylene oxide separately in basic and acidic media to synthesize polyols.⁵⁹ The authors have shown that the direct hydroxypropylation was more effective in alkaline medium since the reduction in phenolic hydroxyl groups and the concomitant increase in aliphatic hydroxyl groups were higher as seen by quantitative ³¹P NMR analyses. However, the $T_{\rm g}$ and thermal processibility of these materials were not discussed in detail.

Selective hydroxypropylation of the phenolic hydroxyl groups of SKL (almost 100% selective) can be done using propylene oxide in a basic medium (Scheme 4),⁵¹ while the aliphatic hydroxyl groups remains unreacted. (The quantification of the phenolic –OH group disappearance and aliphatic –OH groups introduction was done by well established ³¹P NMR



Scheme 4 Hydroxypropylation of lignin.⁵⁰

spectroscopy.)^{60,61} Despite the fact that new aliphatic hydroxyl groups are introduced after the derivatization (as revealed by ³¹P NMR spectroscopy) the T_g of the hydroxypropylated lignin (128 °C) reduces significantly, compared to the starting material (T_g 153 °C).⁴³

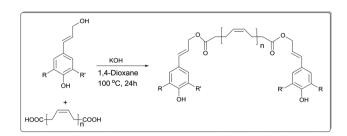
This brings us to the conclusion that upon alkylation, the intra-molecular hydrogen bonds of lignin are destroyed, whereas upon alkoxylation, the more acidic phenolic –OHs are replaced by comparatively less acidic secondary aliphatic –OHs which do not have the potential to create strong intra-molecular hydrogen bonds. Besides, the introduction of the alkyl chain promotes the segmental mobility of the copolymer. Overall, both alkylation and alkoxylation result in a reduction in the T_g of a derivatized lignin.

Esterification

Polyesters are well known synthetic polymers widely used in the textile and packaging industries. Especially polyesters having combined aliphatic aromatic structures (for example polyethylene terephthalate) provide unique thermal properties. While polyethylene terephthalate has a comparatively lower T_{g} (67 °C) it has a high melting temperature (265 °C).⁶² Both the monomers of polyester (diol and dicarboxylic acid) are obtained from either petroleum or natural gas resources. As such, efforts to substitute either one or both the monomers with lignin or lignin derivatives to make the process greener need to be reviewed here. The diol has been substituted with KL for thermoplastic polyester synthesis using sebacoyl chloride as the other monomer.⁶³ In this study, the $T_{\rm g}$ of the copolymer measured using complex electric modulus (CEM) procedures showed that the lignin based polyesters had a T_{g} of around 70 °C irrespective of the reaction temperature or the co-monomer ratio used. The thermal stability (measured using TGA) of the synthesized copolymers increased with increasing reaction temperature and the concentration of sebacoyl chloride in the reaction mixture. Increasing the reaction temperature or the concentration of sebacoyl chloride also increased the molecular weight of the polymer. Therefore, the improved thermal stability of the lignin-based polyesters can be attributed to the higher molecular weight of the resultant polymer. The polymer degradation was found to start between 180 and 210 °C, which made it feasible to process the polymer around 140 °C without producing odour and/or fumes.⁶³

Fox and McDonald reported the synthesis of lignin-based polystyrenes by reacting three different types of lignins (SKL, corn stover and rice straw lignin) with acetic, propionic and butyric anhydrides respectively. The DSC thermograms of the resultant bio-based polyesters showed that irrespective of the lignin used, lignin acetate always has the highest $T_{\rm g}$ while lignin butyrate has the lowest $T_{\rm g}$.⁶⁴

Later, Saito *et al.* described their work regarding hardwood kraft lignin (HKL) based thermoplastic polyester synthesis copolymerized with carboxy terminated telechelic polybutadiene (PBD(COOH)₂).⁶⁵ In that study, the authors chose to work with the methanol insoluble fraction of lignin after partially crosslinking it with formaldehyde (F-lignin) to obtain a



Scheme 5 Polyesters synthesized by Saito et al.⁶⁵

higher molecular weight and glassy sample.^{66–68} The $T_{\rm g}$ of the above-mentioned lignin derivative was found to be higher than its degradation temperature (\approx 220 °C) and therefore could not be determined. The polyester products (F-lignin–PBD(COOH)₂) were synthesized by reacting varying amounts of F-lignin (12, 22, 30, and 38 wt%) with (PBD(COOH)₂) as shown in Scheme 5.

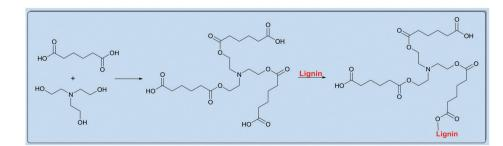
All samples could form freestanding thermoplastic films at room temperature. The DMA studies of the films formed from F-lignin-PBD(COOH)₂ copolymers showed the presence of two phases and viscoelastic behaviour.65 In these copolymers, the lignin part constituted the hard segment while the PBD(COOH)₂ part constituted the soft one. Thus, it is reasonable to conclude that the first transition obtained from the glassy to rubbery phase was the T_{g} of the PBD(COOH)₂ segment. In addition the $T_{\rm g}$ did not change much with an increase in the amount of F-lignin in the copolymer when measured through both E'' and tan δ procedures. The T_{g} obtained from the DSC thermogram was found to vary between - 81 °C and -78 °C supporting the data obtained from the DMA studies. A second transition in E" was observed between 8 °C and 24 °C.65 This was attributed to the softening of the temperature of the lignin segment. However, no second $T_{\rm g}$ was observed in the DSC thermogram of the copolymer, nor the $T_{\rm g}$ of the pure F-lignin. The flow properties of the copolymer improved remarkably compared to the starting F-lignin. This was most likely due to some plasticization effects in the copolymer, which in turn improved the flow properties of the copolymer.

Highly branched poly(ester-amines) can be synthesized from lignin precursors. In a relevant study, the monomer precursors were first synthesized by reacting 1,1,1-triethanol

amine with different dicarboxylic acids to yield highly branched poly(ester-amine)s (HBPEA) followed by reacting the ester-amines with lignin, offering lignin based branched poly-(ester-amine)s (L-HBPEA) as shown in Scheme 6.69 These biobased materials were flexible at ambient temperatures but insoluble in common organic solvents because of their threedimensional structure. Similar to other hyperbranched materials, L-HBPEA samples also displayed low viscosities. These copolymers offered a single $T_{\rm g}$, confirming the presence of a single phase. For a particular dicarboxylic acid, the T_{g} was seen to increase with the increasing content of lignin in the sample. With an increase in the amount of lignin, the extent of phenolic hydroxyl groups increased which eventually increased the crosslinking density in the polymer. Additionally, the remaining free phenolic hydroxyl group participated in inter-molecular hydrogen bonding, increasing the T_{g} of the material.

This result also confirmed that the presence of inter- and intra-molecular hydrogen bonds was mainly responsible for the improved T_g of the materials at higher lignin contents. It was also shown that the $T_{\rm g}$ of the copolymer decreased with an increase in the chain length of the dicarboxylic acid. This was anticipated since increasing the chain length reduced the crosslinking density and thus increased the molecular mobility in the copolymer. The T_{gs} of the hyperbranched copolymers were found to be affected more with the amount of the lignin content in the copolymer than the straight chain copolymers. In the case of straight chain copolymers, the molecular weight increases with the increase of lignin content which does not have any profound effect on the T_{g} . In the case of hyperbranched copolymers, an increase in the lignin content opens up the possibility of more hydrogen bonds (if possible) and, as such, the whole structure grows in size. Therefore an increase in the glass transition temperature is reasonable.

In a recent study, the synthesis of hyper-branched lignin copolymers has been described in great detail. In this study, macromonomers were synthesized using glycerol, adipic acid, and diisopropanolamine or tris(hydroxymethyl) aminomethane. Then these macromonomers were treated with soda lignin to obtain the desired hyper-branched product. All copolymers showed a single T_g confirming the presence of a single phase and great miscibility between lignin and the premonomer. It was also found that the T_g increases with increasing



Scheme 6 Lignin based highly branched poly(ester-amine)s synthesized by Sivasankarapillai and McDonald.⁶⁹

the amount of tris(hydroxymethyl) aminomethane. The TGA thermograms of the copolymers reveal that the copolymers have a three stage decomposition. The first two states (200–400 °C and 400–440 °C) are due to thermal degradation of the macromonomer while the third thermal decomposition (440–549 °C) is strictly for the lignin segment.⁷⁰

KL can also be reacted with ε-caprolactone (CL) to obtain a chain extended lignin-based caprolactone pre-monomer, which can be further used to synthesize bio-based polyesters.⁴² During this reaction, an excess of CL was used to make sure that all the easily available hydroxyl groups of lignin were capped by CL, leaving behind the most sterically intricate and hard to reach hydroxyl groups. Special care was taken to minimize the crosslinking in the subsequent polymer by end capping only two hydroxyl groups of each lignin chain as much as possible. The pre-monomers were further reacted with sebacoyl chloride to obtain the desired polyesters.⁴² Due to the lower reactivity of the remaining hydroxyl groups of the KL, compared to those of the CL unit (steric hindrance considerations), sebacoyl chloride selectively reacted with the hydroxyl groups of the CL units imparting a linear structure to the polymer. The resultant polyesters showed dramatically improved thermal stability compared to the parent lignin. 2% weight loss of the pure lignin took place around 80 °C while the copolymer required around 200 °C for the same weight loss. As the copolymerization conveyed linearity, the flow properties of the polymers was also improved significantly. The viscosity of the subsequent lignin based polyester decreased when the temperature is increased and it is transformed into a liquid at around 200 °C. However, pure KL did not show any signs of liquefaction upon heating. It remained a dark brown powder. FT-IR studies of the heat-treated pure lignin confirmed the formation of intermolecular and intramolecular crosslinking in the material. When free hydroxyl groups of the lignin samples were masked during the caprolactone⁴² or other43,51 derivatizations, the material was observed to be more stable at elevated temperatures. As such, one may conclude that the derivatization of lignin improves its thermal stability and flow characteristics, crucial factors for the material's thermoplastic potential.

TGA analyses of the OSL based polyesters showed their thermal stability to increase up to 300-325 °C, with the maximum rate of volatilization occurring at around 430-450 °C. The percentages of graphitized residues were lower than those obtained from solution polyesters, but naturally increased with increasing lignin content.⁷¹ Polyesters obtained from the reactions of SKL with dicarboxylic aliphatic (sebacoyl) or aromatic (terephthaloyl) acid chlorides showed very interesting thermal behaviour. The lack of melting points in the DSC traces confirmed the amorphous nature of the copolymers. In the study it was also found that the thermal stability improved compared to the starting KL.⁷² At this point it is important to note that the above discussion elucidated that lignin has been successfully used as a substitute for diols in polyester synthesis. Lignin based polyesters have unique thermal properties. The thermal stability of the copolymers

seems to improve compared to the starting lignin material while the $T_{\rm g}$ widely depends on the diacids used.

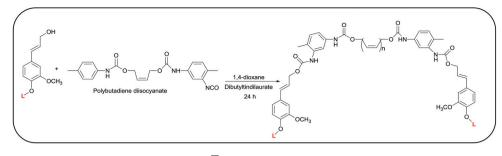
Polyurethane synthesis

Being an aromatic rich polymer, lignin is a tough material with comparatively high $T_{\rm g}$ s. As such, it is reasonable to synthesize block copolymers reacting it with a soft elastomeric material to form thermoplastic elastomers where the hard lignin segment provides mechanical strength to the polymer and the soft synthetic polymer delivers rubbery flow characteristics. These types of lignin based thermoplastic elastomers can be used as a replacement for vulcanized rubber, adhesives, coatings, sealants, polymer blends and modifiers of thermosetting materials.^{65,74}

Lignin polyurethane copolymers are good examples of thermoplastic elastomers. Since lignin is a hard material, it provides mechanical strength to the copolymer while the soft polyurethane helps the flow characteristics of the material.^{73,75} In this context Cheradame *et al.* reported their studies regarding the synthesis of polyurethanes using SKL and hexamethylene diisocyanate.⁷⁶ The authors have reported that the thermal stability of the polymer improved with increasing lignin content, which can be attributed to the fact that the lignin contents added more highly aromatic structure to the resulting polymer. Also, the T_g increased with the increase in lignin content beyond 18 wt%. The hard segment lignin was anticipated to offer restrictions to the segmental motion of the polymer through its rigid aromatic structure. Therefore, the increase in the T_g was not surprising.

Thermal properties of lignin-based copolymers are highly dependent on the chemical structure of the lignin used for the copolymer synthesis. The T_{g} of the partially crosslinked elastomer synthesized by reacting OSL and oligoethylene oxide diisocyanate decreased with a decrease in the fraction of lignin in the polymer.⁷¹ This result was quite expected as lignin provided the harder segment in the copolymer (due to its rigid aromatic structure). The dependence of the $T_{\rm g}$ on the solvent used to extract the lignin from the lignocellulosic material had also been reported. For example, polyurethanes synthesized with acetic acid extracted hardwood lignin showed a higher T_{g} (-38 °C) than that of polyurethanes synthesized from ethanol (-44 °C) or acetone (-44 °C) extracted lignin. Acetic acid was found to extract the lignin fraction with a lower amount of hydroxyl groups (0.80 per C9 unit) present in it compared to the lignin extracted with methanol (1.18 per C9 unit) or acetone (1.23 per C9 unit).⁷¹ Higher amounts of hydroxyl groups per structural unit of lignin extracted with ethanol and/ or acetone were seen to react with higher amounts of diisocyanate. As such, due to the increase in the soft segment in the copolymer, the T_{α} was further reduced.

In another study, Saito and co-workers depicted the copolymerization of lignin and isocyanate to form lignin based thermoplastic polyurethanes (Scheme 7).⁷⁷ In that study, the authors used the methanol insoluble fraction of hardwood OSL partially cross-linked with formaldehyde (F-lignin),

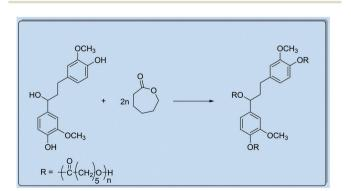


Scheme 7 Lignin based polyurethane synthesized by Saito et al.⁷⁷

similar to their earlier work regarding lignin based polyester synthesis.⁶⁵

A mildly cross-linked F-lignin with a $T_{\rm g}$ of 154 °C (not the highly cross-linked F-lignin synthesized by the authors where T_{g} was higher than the degradation temperature of lignin) was used for the polyurethane synthesis since the former would be suitable for the preparation of melt processable thermoplastic copolymers.⁶⁵ The authors synthesized a series of four copolymers (F-lignin-OCN-PBD-NCO) by reacting different ratios of F-lignin (65, 70, 75 and 80 wt%) (hardwood OSL) with polybutadiene diisocyanate.⁷⁷ Films were then casted from the copolymer solution and subjected to DMA and DSC tests. Both DMA and DSC data indicated the presence of two T_{gS} for the copolymers, irrespective of the amount of F-lignin present in it. This certainly verified the ideal two-phase (glassy and rubbery) morphology of the copolymer. The first T_{g} was found to occur at around -32 °C to -34 °C, which was attributed to the transition of the rubbery OCN–PBD–NCO phase (the T_{g} of pure OCN-PBD-NCO is -35 °C). The second T_g was found to occur at around 150 °C which was attributed to the transition of the F-lignin segment (the $T_{\rm g}$ of pure F-lignin is 154 °C).⁷⁷ These data indicated that minor variations in the monomer ratio did not change the thermal behaviour of the soft and hard segments drastically.

Similarly, Hatakeyama *et al.* reported their studies regarding lignin-based polyurethane synthesis *via* chain extension through the reaction with caprolactone (Scheme 8).⁷⁸ In these



Scheme 8 Lignin based chain extended polyurethane synthesis reported by Hatakeyama *et al.*⁷⁸

studies, the authors first synthesized the lignin-based polycaprolactone (PCL) by reacting ɛ-caprolactone (CL) with lignin (OSL extracted with alcohol and SKL). To vary the PCL chain length the authors used different molar equivalents (e.g., 1, 2, 3, 4, 5, 10, 15, and 25) of CL per mole of total hydroxyl groups present in the lignin sample and found that both the aliphatic and phenolic hydroxyl groups were being substituted as shown in Scheme 8. The resulting lignin CL copolymers were further reacted with diphenylmethane diisocyanate to produce the terpolymer. All SKL derivatives were found to be thermally stable up to 350 °C. The $T_{\rm g}$ of the pristine KL used for the synthesis of the copolymer was found to be 100 °C. However, the SKL polycaprolactone copolymers (KLCL) showed a reduction in their T_{gs} with the increasing chain length of the PCL unit. The decrease in $T_{\rm g}$ was expected as the intermolecular hydrogen bonding was disrupted as a result of the derivatization. Moreover, increasing the chain length of the polycaprolactone side chain was found to increase the segmental mobility of the copolymer, showing an additional decrease in the T_{g} with increasing PCL content. Interestingly, the $T_{\rm g}$ was found to level off for the copolymers synthesized using more than 10 equivalents of CL per equivalent of hydroxyl groups present in lignin.78 With increasing caprolactone chain length the crystallinity grew in the PCL side chain. Furthermore the generation of an endothermic peak (attributed to the melting of the PCL side chain) in the DSC trace of the polymer at around 50 °C when more than 5 equivalents of PCL were added confirmed the invoked crystallinity. As such, growing crystallinity in the side chain controlled the molecular mobility of the whole copolymer restricting it from further mobility increases. This eventually translated to a levelling off the T_{g} . However, the terpolymer synthesized by reacting lignin based polycaprolactones with diphenylmethane diisocyanate showed no significant changes in the $T_{\rm g}$.⁷⁸

The thermal stability of the terpolymer lignin–2,5-toluene diisocyanate–hydroxy terminated polybutadiene (lignin–TDI–HTPB) is better than that of the copolymer 2,5-toluene diisocyanate–hydroxy terminated polybutadiene (TDI–HTPB), and the decomposition temperature increases with an increase in the lignin content.^{75,79} The DSC traces of the samples also show that a greater amount of heat is required to degrade lignin–TDI–HTPB compared to TDI–HTPB.⁷⁹

Duong *et al.* reported the polymerization of lignin macromonomers and methylene diphenyl diisocyanate towards thermoplastic materials.⁸⁰ The resulting lignin–urethane polymers were obtained at 80 °C for 3–4 h and reached the highest molecular weight (up to 912 000 g mol⁻¹) reported so far for such types of polymerizations. The thermal stability of the resulting polymer was greatly increased, resulting in the first degradation temperature ($T_{2\%}$) at 204 °C and T_{max} at 463 °C, attributed to the fact that OH groups in lignin were replaced by urethane bonds.⁸⁰

Like any other polyurethanes the thermal properties of lignin-based polyurethanes strongly depend on the chain length of the hard and soft segments. In their paper, Laurichesse et al. discussed the synthesis of lignin based polyols by reacting OSL with fatty acid chlorides (oleic acid) which were further reacted with isocyanate pre-polymers (synthesized from poly(propylene glycol) and 4,4'-methylene diphenyl diisocyanate) to obtain polyurethanes. The molar ratio of NCO:OH was varied between 0.2 and 1.0.81 In the above-mentioned lignin based polyurethanes (LPUs) lignin/oleic acid macro polyol (LOAP) constituted the hard segment while the isocyanate pre-polymer represented the soft segment respectively. Their relative compositions affected the thermal stability of the copolymer. The thermal decomposition of polyurethanes was a multistep process e.g. the decomposition of urethane bonds and the degradation of the soft segments.⁸² As such, the lignin based PU materials showed a similar two-step decomposition behaviour. The first degradation step occurred between 200 °C and 300 °C and suggested that the decomposition of the hard segments was attributed to the LOAP component, while the second step was attributed to soft segment decomposition between 350 and 400 °C. These LPUs showed the best thermal resistance, which might be due to the high content of LOAP in the LPU matrix (from 89 to 63% w/w). The DSC and DMTA studies of these lignin based polyurethanes showed the presence of two phases as anticipated. The soft segment showed comparatively low transition temperature between -48 °C and -10 °C increasing with the increasing chain length of the polyisocyanate pre-polymer while the hard segment showed comparatively high $T_{\rm g}$ (around 30 °C to 54 °C) concomitantly increasing with increasing crosslinking density.

Similarly, lignin based thermosetting polymers synthesized *via* the condensation of lignin with hexamethylene diisocyanate (HDI) or of a mixture of lignin–poly(ethylene oxide) (PEO) with HDI have been reported.⁸³ Thermogravimetric analyses of these materials showed three main decomposition phases at around 225, 340, and 465 °C respectively. This thermal decomposition behaviour is quite different from that observed for lignin itself.⁸³

Saraf *et al.* also reported the structure–activity relationship of lignin/PEG based polyurethane networks. They synthesized lignin based thermoset PUs using isocyanates: hexamethylene diisocyanate (HDI) and toluene diisocyanate (TDI) by solution casting.⁵⁷ According to their investigation, the $T_{\rm g}$ of the polyurethanes referred to the transition of the lignin phase since the transitions originating from the PEG component were not detectable. In this work the T_g was found to change significantly only with the PEG content but the PEG molecular weight showed a less pronounced effect. Since the weight ratio of lignin polyol to the isocyanate component was kept constant throughout the series, the authors commented on that that the NCO/OH ratio and the crosslink density varied at a constant lignin to PEG ratio and varying PEG molecular weights. Thus, incorporating more PEG makes the molecule more flexible and increases its molecular mobility, and thus affects the T_g . However, increasing the molecular weight of PEG simply increases the molecular weight of the copolymer, which does not have any effect on the T_g .

The initial increase in the $T_{\rm g}$ of the $M_{\rm n}$ 4000 sample prepared at <5% PEG content may not be significant or may be due to the increased crosslink density (NCO/OH ratio). The data of the HDI- and TDI-based films showed similar trends although at different temperature levels. TDI derived films generally displayed $T_{\rm g}$ s at around 50 °C above those of their HDI counterparts because of the aromatic structure of the diisocyanate. In short, the polyurethanes showed a steady drop in $T_{\rm g}$ with increasing PEG contents (more segmental motion) and a less dramatic increase with increasing molecular weights.⁵⁷

Similarly, hydroxypropyl SKL-based thermosetting polyurethanes consisting of polybutadiene (PBD) glycol soft segments were synthesized using an excess of hexamethylene diisocyanate (HDI) and tolylene diisocyanate (TDI). Solution casting techniques offered films containing glycol-based polyurethanes. The absence of a continuous drop in T_{g} with rising soft segment content was opposite to the results obtained with PE glycol soft segments, which displayed a constant decline in $T_{\rm g}$ with rising glycol content. The limitation of the $T_{\rm g}$ -reducing effect of PBD glycol to very low levels of polyol mixing could be explained by the poor solubility of PBD in the lignin derivative network (i.e., <3.6% and <7.1% for HDI and TDI-based polyurethanes, respectively). It was also interesting to compare the rubber-polyurethane films with the unmixed polyurethanes. A dramatic similarity between both was revealed with the rubbernetworks showing transitions at a lower temperature with a steady decrease in T_{g} as a result of soft segment incorporation. This likely suggested that the modification of the lignin phase (via plasticization) was due to the reactions of the glycol with the lignin. However, it was observed that the increase in the NCO/OH ratio in the unmixed films originated from higher proportions of diisocyanate, whereas in the case of mixed films, it originated from the chemical differences of the OH functionalities as well as stoichiometry considerations. The increase in the lignin $T_{\rm g}$ of TDI-based films was due to differences in the hard segment crosslink density with varying glycol contents. Since the PBD glycol used had a much lower hydroxyl content $(0.83 \text{ meq } \text{g}^{-1})$ than the hydroxypropyl lignin (2.52 meq $\text{g}^{-1})$, the replacement of lignin with PBD glycol lowered the isocyanate requirement of the polyol component and increased considerably the crosslink density at constant isocyanate content. The comparative insensitivity of $T_{\rm g}$ towards crosslink density (NCO/OH ratio) variations of the HDI-based films matches the behaviour of soft segment-free lignin polyurethanes.⁵⁷

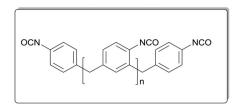


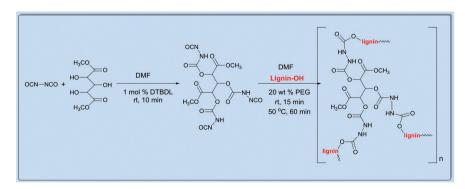
Fig. 3 Chemical structure for polymeric methylene diphenyl diisocyanate.⁷⁹

Oxypropylation of lignins and preparation of rigid PU foams from the ensuing polyols is another method that improves the thermal characteristics and properties of lignin.⁸⁴ Oxypropylation of OSL and soda lignin turned out to be the most direct process for such conversions. The ensuing polyols (glycerol) are viscous products with functional characteristics very similar to those of conventional compounds used in the preparation of polyurethanes (PMDI, methylene diphenyl diisocyanate) (Fig. 3). Moreover, the rigid polymeric polyurethane foams (RPU) obtained from the combination of polyols (glycerol) and polyisocyanate (MDI, with NCO functionality) showed good thermal properties and dimensional stability even after ageing.⁸⁴

The thermal properties of SKL-based polyurethane films synthesized by solution casting from hydroxypropyl lignin derivatives and either an aliphatic or an aromatic isocyanate were investigated by Saraf et al.57 These authors selected two types of lignins, kraft and steam explosion lignin, and two diisocyanates, HDI and TDI, for their work. DSC thermograms of the polyure hane films showed that the T_{g} s of thin films were generally below those of the corresponding lignins. A gradual increase in the $T_{\rm g}$ was seen with increasing NCO/OH ratios. Between the two isocyanates selected, TDI based films had T_{gs} higher than those of the corresponding HDI films at the same NCO/OH ratio (because of the aromatic structure).⁵⁷ It was also observed that the $T_{\rm g}$ of TDI-based films increased more steeply with the NCO/OH ratio than the $T_{\rm g}$ of their HDI equivalents. At very high isocyanate concentrations, the $T_{\rm g}$ of both films began to level off or decrease. While it was likely that the crosslink density could still be increasing, the possible reason for this decrease is that the segmental contribution by HDI through the hexamethylene "soft segments" had an overriding influence on the thermal properties.⁵⁷ Pohjanlehto *et al.* reported on polyurethanes synthesized from SKL *via* the synthesis of a pre-polymer created from the esterified sugar-based trihydroxyl compound xylaric acid, followed by an excess of MDI (Scheme 9).⁸⁵ The pre-polymer was crosslinked with 5, 10, and 15 wt% of an industrial soda lignin, and polyethylene glycol (PEG) was used to incorporate soft segments into the material. The thermal properties of the materials were tested by DSC and TGA. The T_g obtained from DSC and DMA studies showed a trend of increasing T_g with increasing amounts of lignin (hard segment). A similar trend was observed in their TGA work *i.e.* increasing thermal stabilities up to 550 °C with increasing amounts of lignin.⁸⁵

Similarly, Misra et al. reported that the lignin/soy-based polyurethane bio-foams showed improvements in thermal properties,⁸⁶ suggesting interactions like covalent and hydrogen bonding between lignin and the bio-polyurethane. Lignin seemed to function like a chain extender and a cross-linking agent for the bio-polyurethane moieties. The effect of the amount of lignin on the thermal stability of these bio-polyurethane composites was significant and was evaluated by TGA under a nitrogen atmosphere.⁸⁶ The first downturn was observed above 200 °C. The derivative TGA curve corresponding to neat polyurethane revealed four peak maxima suggesting at least four main degradation processes. The same trends were also observed with 5, 10 and 15 wt% of lignin of the same decomposition pattern. The decomposition of urethane bonds started around 200 °C.⁸⁷ These data suggested that softwood lignin did not affect the basic mechanisms of thermal degradation of the bio-based polyurethane but improved its thermal stability.

Additionally, Nakamura *et al.* investigated the thermal behaviour of solvent-cast PU films derived from the solvolysis of softwood lignin (SL) obtained as a side product of a pulping process.⁸⁸ Their studies suggested that the thermal properties of the solvolysis lignin–PEGMDI (PEG, diphenylmethane diisocyanate) derived polyurethanes could be controlled by changing the solvolysis lignin and PEG contents at a certain NCO/ OH ratio. Moreover, the results from these studies showed that



Scheme 9 Synthesis of prepolymer and lignin polyurethanes.⁸⁵

the T_g of PU derived from SL was controlled mainly by the SL content. The rigidity of the phenyl groups in the main chain of SL is a major factor determining the T_g of PU, although the cross linking density and the molecular length of the soft segment in PU affected T_g values to a small extent. The decomposition of the PUs was distinctly dependent on the content of SL in the PUs. The other factors, such as the NCO/OH ratio and the molecular weight value of PEG, were less controlling factors than the amount of SL. The authors invoked an undefined dissociation between the isocyanate groups and the phenolic hydroxy groups in SL as being the major factor in the process of thermal decomposition of the PU containing SL.⁸⁸

Polyurethane (PU) films were also prepared by solution casting using a three-component system consisting of a low molecular weight fraction of SKL, PEG of various molecular weights, and crude MDI as starting reagents.⁸⁹ DSC studies showed that the PU films were cured to stable properties at 95 °C (8 h). The samples were, however, somewhat unstable at higher temperatures, probably due to additional curing. The T_g was found to decrease at a given KL content with increasing the sequence length of the PEG chain. This can be attributed to the reduction in crosslink density discussed above and to the increase in PEG that followed with the increasing molecular weight of PEG at a given KL content and NCO/OH ratio.⁸⁹

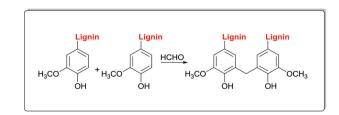
Phase separation between the soft and hard segments is a well-recognized phenomenon in the case of linear, thermoplastic PU elastomers. The hard segments were considered to associate through urethane–urethane hydrogen bonds.⁸⁹ Accordingly, two different $T_{\rm g}$ s can be observed in most cases. The thermal stability of the lignin-based polyurethanes generally improves compared to the commercially available polyurethane due to the aromatic rich structure of lignin.

Lignin based phenol formaldehyde resins

Phenol-formaldehyde (PF) resins are well known synthetic polymers manufactured either in acidic or basic media and are widely used to prepare moulded products, coatings and adhesives. PF resins are well known for their chemical resistance, electrical insulation, excellent water resistance, chemical stability and dynamic stability.90,91 Acid catalyzed PF resins known as Novolacs contain a phenol to formaldehyde molar ratio of more than one. Novolacs are generally thermoplastic materials⁹² with the potential to form a cross-linked structure upon heating with a curing agent (hexamethylenetetramine). In contrast, base catalyzed PF resins known as Resols usually contain phenol to formaldehyde molar ratios of less than one. With excess formaldehyde, Resols have the capability to form cross-linked three-dimensional structures by heating in the absence of a curing agent. Resols are thus known to be thermoset resins.92

The growing price of phenol, however, highly restricts the production of PF resins. Due to the structural similarities between phenol and lignin, this natural polymer has tremendous potential to completely or partially substitute the role of phenol in the synthesis of lignin based phenol formaldehyde resins. As such, numerous efforts have been reported in this respect.^{92–100}

Lignin based PF resin synthesis is shown in Scheme 10, from which it is quite clear that to create lignin based PF resins, at least one of the ortho positions of the phenolic hydroxyl group of the starting lignin must be unsubstituted so that this active site can participate in the reaction with formaldehyde. From our earlier discussions (Fig. 2), it is clear that H and G units (as these have at least one active site present) are able to react with formaldehyde to synthesize the lignin based PF resins while S (no active site is present) unit is not. Moreover, H units that possess more than one active site offer the potential to create highly crosslinked structures. Consequently lignins with G units would be ideal to create bio-based PF resins with a controlled structure. As such, softwood lignin (containing mainly G units) are a better choice for lignin based PF resin synthesis than hardwood lignins (containing both G and S units).¹⁰¹ Various reports have also shown that lignin derived from organic solvents are suitable for these types of bio-based PF resin syntheses due to their better solubility in phenol compared to native lignins.98,102,103 In this context Tejado and co-workers examined different types of lignins (pine KL, soda/AQ flax lignin and organosolv hardwood lignin) in order to determine the optimum conditions for the synthesis of lignin based phenol formaldehyde materials.²⁵ After in depth spectroscopic (FT-IR, NMR) and thermal studies, the authors concluded that the kraft pine (softwood) lignin would be the best choice for the synthesis of lignin based PFs since it has the maximum number of nonetherified free phenolic hydroxyl groups (kraft pine lignin is mainly composed of G units while AQ flax lignin and organosolv hardwood lignin are mainly made of S and S + G units respectively). Additionally, pine KL has a higher molecular weight distribution compared to the other two lignin samples and its thermal stability is also analogous to that of the commercial novolac resins. The study reported by El Mansouri and Salvadó also supports Tejado's conclusions.¹⁰⁴ In their studies, El Mansouri and Salvado studied different sulfur containing (KL, lignosulfonates) and sulfurless (soda-anthraquinone, organosolv and ethanol) lignin samples to find out an ideal material for lignin based phenol formaldehyde adhesive synthesis. After extensive studies the authors concluded that the KL was the best since it had the highest amount of phenolic



Scheme 10 Lignin based PF resin synthesis.87

hydroxyl groups (active sites) and the lowest amount of methoxy groups allowing for optimal chemical reactivity. Additionally, the lower number average and weight average molecular weights of KL were also anticipated to aid the creation of bio-based phenol formaldehyde adhesives since it promoted its reactivity (based on steric hindrance considerations).

Later, Mansouri and his group reconfirmed that KL is ideal among the different types of alkaline lignins (KL, soda-rice straw lignin, soda-wheat lignin). Amongst the examined lignins, kraft contained the lowest amounts of phenolic hydroxyl groups. Despite this, however, it showed the highest thermal stability, the most suitable molecular weight range and a superior amount of G units. Overall the authors concluded that these considerations made SKL an ideal choice for the starting material for lignin based phenol formaldehyde resins.³⁰ Ibrahim and co-workers have also shown that between KL and soda lignin (both obtained from oil palm biomass) KL was a better starting material to create bio-based PF resins since it is of lower molecular weight, has higher thermal stability and has lower $T_{\rm g}$ compared to other lignins.¹⁰⁵

Later on, Perez et al. reported their studies to synthesize softwood ammonium lignosulfonate based lignin-phenolformaldehyde materials.¹⁰⁶⁻¹⁰⁹ In this study, the authors used softwood ammonium lignosulfonate directly as well as its methylol derivatives for the synthesis of such bio-based thermoset materials. They also compared the properties of the biobased PF resins with the commercial phenol-formaldehyde.¹⁰⁶ Despite the fact that the structures of lignin based PFs were of considerable complexity (as studied by FT-IR and NMR spectroscopy) their physical properties (specifically softening point) were in the range of commercial petrochemical based materials. However, the flow distances of the bio-based materials were found to be of a lower range than the range of the commercial synthetic materials. This was mainly attributed to the three dimensional structure of lignin, which restricted the flow of the resin. In another study, Perez and co-workers showed that the thermal stability of lignin (softwood ammonium lignosulfonate) based PF samples was much lower than the thermal stability of the commercially available counterpart.¹¹⁰ This was mainly attributed to the lower thermal stability of the lignin sample itself at elevated temperatures.

As discussed earlier phenol can also be partially substituted with lignin for lignin based PF resin synthesis.¹¹¹ For example, 25% and 45% of the phenol used in an original PF sample were substituted with three different types of lignins (pine KL, soda anthraquinone flax lignin and sulfonated SKL). The $T_{\rm g}$ s of all lignin based PF samples were then compared to the commercial PF resin. Three of the above-mentioned samples (45% soda anthraquinone flax lignin based novolac, 25% sulfonated SKL based novolac and 45% sulfonated SKL based novolac) showed a single $T_{\rm g}$, positioned well between the $T_{\rm g}$ s of the pure lignin and the commercial PF resin samples. Surprisingly, the other samples showed two $T_{\rm g}$ s each, indicating the presence of a two-phase system. The lowest T_g was closer to the T_g of the commercially available novolac while the highest T_g was closer to the T_g of the used lignin. At this point it can be concluded that the long chain length and higher T_g of the lignin segment restricted the formation of a homogeneous system. It has also been documented that the time required for gelation during the crosslinking reaction (using hexamethylenetriamine as a crosslinking agent) was also strongly dependent on the molecular weight and chain length of the lignin.¹⁰⁶

PF resins are well known for their adhesive applications in the plywood industries. For adhesive applications, the lignin should be of considerably low molecular weight since a higher molecular weight lignin would make the adhesive hard to permeate and the bonding strength could be dramatically reduced.^{112,113} As such, in their effort to synthesize lignin based PF adhesives Jin and his group used enzymatic hydrolysis lignin (EHL), which had a comparatively low molecular weight (900–1300 g mol⁻¹). Up to 25% of the phenol was substituted with EHL. The fluidity of the bio-based PF adhesive was comparable to the commercial material, which made it easier to apply on the wood samples. The dry strength of the new material was seen not to change much with the substitution of phenol with lignin. However, the wet bond strength was found to improve significantly. The plywood created with this modified PF adhesive was also suitable for outdoor applications.¹¹²

50% of the phenol could be substituted with bagasse lignin to synthesize lignin based phenol formaldehyde resins for adhesive applications.¹¹⁴ Thermal stability studies showed that the weight loss in the case of the lignin based PF resins was somewhat higher during the initial stage of the thermal decomposition (between 120 and 300 °C). This was attributed to the degradation of the lignin side chains. However, the thermal stability of lignin PF improved slightly compared to the commercial phenol formaldehyde in the latter phases of the decomposition (between 300 and 600 °C) possibly implying that lignin formed stable three-dimensional structures with formaldehyde at elevated temperatures. DSC studies showed that despite the fact that the initiation of curing took place at a higher temperature for lignin based PF resins, the overall curing rate was higher than commercial PF resins. Earlier studies have also confirmed that the incorporation of lignin accelerates the phenol formaldehyde curing.^{115,116}

Lignin obtained from different biorefinery residues (ethanol biorefinery residue, butanol biorefinery residue, xylitol biorefinery residue and lactic acid biorefinery residue) can also be used for the synthesis of bio based PF adhesives.^{117,118} Notably, during biochemical reactions much moderate conditions are applied compared to the kraft process. As such, the lignins obtained from such biorefineries are quite different to KL.¹¹⁷ Comparing the adhesives synthesized from different biorefinery residues, Zheng and coworkers found that adhesives obtained from an ethanol biorefinery residue (ERPF) had a higher bond strength compared to a butanol biorefinery residue (BRPF) and a xylitol biorefinery residue (XRPF).¹¹² Despite the fact that lactic acid biorefinery residue (LRPF) showed a higher bond strength than ERPF, its free phenol and formaldehyde content was higher than that of ERPF and the commercial PF.¹¹⁷ The literature points towards the conclusion that lignin obtained from ethanol biorefinery residues is an excellent choice for the synthesis of bio-based PF resins.¹¹² However, it was also found that as the lignin content increased in ERPF, the thermal stability and bond strength of the end product reduced significantly. Overall 10% substitution with ERPF in a bio-based PF created a material that had a thermal stability and bond strength very close to that of the commercial material.¹¹²

Lignin based resol (base catalyzed) resins have also been synthesized using organosolv pine lignin by Wanga *et al.*¹¹⁹ They have shown that for smaller lignin contents, the temperature required to form the crosslinking was lower than that of the commercial material. This was mostly due to the phenolic hydroxyl rich structure of OSL. However, on increasing the lignin content beyond 40%, a reduction in the rate of the crosslinking reaction was observed most likely due to the complex structure of lignin restricting its reaction with formaldehyde. An increase in the crosslinking temperature was necessary to complete the reaction. Similar to lignin-based novolacs, these materials also showed a reduction in thermal stability with an increase in the lignin content.

Grishechko *et al.* have shown that about 80% of the phenol could be substituted by SKL in the synthesis of lignin–phenol–formaldehyde based aerogels and hydrogels. However, these materials needed to improve their thermal insulation characteristics in order to be comparable with the commercial phenol–formaldehyde based aerogels.¹²⁰

Lignins or bio-phenols are less reactive towards addition/ substitution reactions due to the lack of reactive sites. However, the lignin extracted from pine sawdust by an organosolv-extraction allowed the substitution of phenol to produce viscous resol-type phenolic resins.¹²¹ In the reported method, softwoods such as pine were found to be more advantageous over hardwoods and crop residues, since softwood lignin contains a higher content of G units, which are more active than S units. In this process when phenol was dominant, the thermal curing reactions were controlled by the reactivity of the phenol. However, when the lignin was the major component in the resin formulation, the thermal cure reactions were controlled by the lignin reactivity, which is much lower than that of phenol, resulting in slower cure kinetics. TGA thermograms showed that with an increased lignin content in the resin's formulation both the average molecular weight and the polydispersity gradually increased due to the larger and non-uniform molecular weights of the lignins. However, the thermal stability, decomposition temperature, and carbon residuals were all significantly decreased.121

From the above discussion, it can be concluded that lignin can be successfully substituted with phenol (either partially or completely) in phenol formaldehyde resins. SKL showed the best results among the different types of lignins examined. The incorporation of lignin compromises the thermal stability of the PF resin, which is mainly attributed to the superior thermal stability of commercial PF, resins compared to lignin itself. However, the curing of PF resins was found to be catalyzed by lignin inclusion and a drop in the curing temperature was also observed.

Epoxidation

Epoxy resins are comparatively low molecular weight pre-polymers which can be further crosslinked by either reacting with itself or an external curing agent (amines, acids, phenols, alcohols and thiols) to produce thermosetting polymers. Crosslinked epoxy resins are well known for their applications in electrical, electronics and automobile industries. These polymers are also widely used in adhesives, paints, carbon fibers, fiberglass composites and elastomer applications. However, bisphenol A, the main component used to synthesize epoxy resins, possesses some serious health issues.¹²² Lignin or its hydroxyalkylated derivatives can be used as a substitute for bisphenol A for epoxy resin synthesis but it should be completely impurity free.^{103,123-126}

A comparative study of the thermal stabilities for three different types of lignin (wheat straw lignin, Sarkanda grass lignin, Protobind 100) based epoxy resins has been carried out by Malutan and coworkers. In this study the epoxidized resins were either directly synthesized from the natural polymer or synthesized from its hydroxymethylated derivatives.¹²⁵ The thermal stability experiments were conducted by heating the copolymer samples in a TGA instrument between 25 °C and 900 °C at a rate of 15 °C min⁻¹ under a nitrogen atmosphere. The thermal stability of the epoxy resins synthesized from hydroxymethylated lignin was found to be marginally inferior compared to the epoxy resins synthesized from lignin itself. However, the amounts of char residue remaining after the TGA measurements were slightly higher in the case of epoxy resins synthesized from the hydroxymethylated lignin.

Later, Ding *et al.*¹²⁸ showed that the decomposition temperature of the lignin (alkali lignin and its formaldehyde derivative) based epoxy resins improved significantly compared to the commercially available epoxy resins when heated between 25 °C and 900 °C at a heating rate of 20 °C min⁻¹. The aromatic structure of lignin had been held largely responsible for the additional improvements displayed in the thermal stability of this bio-based copolymer.

Lignin had also been used to synthesize epoxy resins by only partially substituting bisphenol A.¹²⁹ Lignin (obtained from bamboo by steam explosion) based epoxy resins were thus used to partially substitute bisphenol A creating biobased epoxy resins. While this work demonstrated the tremendous potential of lignin, the thermal and mechanical properties of this material needed to be further improved so as to compete with the commercial material.

Lignin can be partially hydrolyzed to obtain comparatively lower molecular weight fragments with better solubility in organic solvents containing higher amounts of hydroxyl groups. Qin and co-workers reported their studies where they treated the partially hydrolyzed lignin with succinic anhydride

to obtain lignin based polycarboxylic acids which were then further used as a crosslinking agent (along with synthetic acid anhydrides, like glycerol tris (succinate monoester) and hexahydrophthalic anhydride (HHPA)), for commercially available epoxy resins.¹³⁰ Their studies showed that both the T_{g} and the decomposition temperatures were reduced with increasing the amount of lignin based polycarboxylic acids in the crosslinking agent. The better thermal properties of the epoxy resins cured with commercially available curing agents were mainly due to the rigid structures of these compounds and higher crosslinking density. From the above discussion it is quite clear that lignin itself or its derivatives can successfully substitute bisphenol A for a lignin based epoxy synthesis. Lignin derivatives can also be used as crosslinking agents with commercially available epoxy resins. However, the thermal properties of these modified bio-based epoxy resins strongly depend on the structure of the lignin used initially.¹³¹

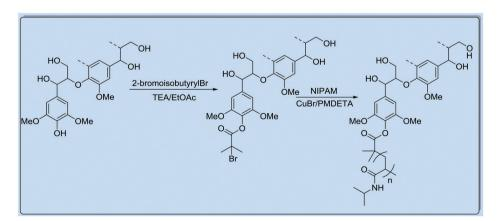
The introduction of lignin is an efficient method to produce low cost carbon fibers. Amongst different ways, such carbon fibers have also been synthesized using free radical copolymerization of HKL with polyacrylonitrile (PAN) and spinning dope using a wet spinning process consisting of 16% of PAN–lignin copolymer in DMSO.¹³² DSC studies of these fibers showed exothermic peaks at 285 and 308 °C respectively which clearly indicated that the lignin accelerated the oxidative stabilization reactions. The TGA analysis (up to 800 °C, with heating rates of 10 °C min⁻¹) showed the main mass loss being at around 280–450 °C due to the pyrolysis of the fibres.¹³²

Lignin grafted copolymers

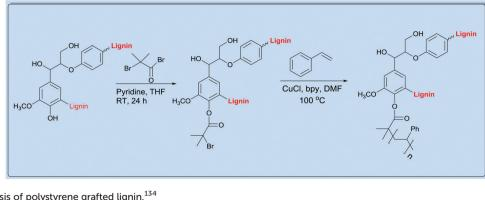
Synthetic polymer grafting on lignin opens up a new path in the field of engineering plastic materials.¹³³ By this method the properties of lignin can be tuned considerably. The grafted lignin copolymers can be used for different applications like paints and coatings, binders, flame retardants, water resistant composites, emulsifiers and biomedical applications.^{134,135} Poly(*N*-isopropylacrylamide) is well known for its heat induced phase separation due to dehydration. Likewise the poly(N-iso-propylacrylamide) grafted on HKL also shows thermoresponsive properties. This copolymer forms a clear solution at room temperature but precipitates out when heated at 32 °C (Scheme 11).^{127,136}

This behaviour is mainly attributed to the change in the structure of the N-isopropylacrylamide side chain depending on the temperature. At room temperature it remained in an extended form and was thus hydrophilic. With an increase in temperature it coiled up and attained a globular structure (by dehydration) and thereby became hydrophobic. DSC traces of the polymer solutions also showed an exotherm at 32 °C (which increased with an increase in the degree of substitution) supporting the phase change mentioned above. The authors also observed significant improvements in the thermal stability of the polymer with increasing degree of grafting. The decomposition temperature of lignin grafted with polyacrylic acid was also found to be increased by 32 °C compared to the starting lignin, though it showed an initial weight loss due to anhydride decomposition.¹³⁷ At elevated temperatures, the acrylic acid component of the grafted copolymer melted and formed a protective coating on the lignin preventing it from heat conduction. As such, an improvement in thermal stability was observed.

Panesar *et al.* reported their attempts at the synthesis of poly(vinyl acetate) grafted SKL copolymers.¹³⁴ The thermal stability of the grafted copolymer was slightly inferior to that of the pure polyvinylacetate. However, the T_g increased substantially after the introduction of aromatic rich rigid lignin structures. Later, Chung and coworkers also reported an increase in the T_g of polylactic acid when grafted on SKL.¹³⁸ They described a 40 °C increase in T_g when the lignin content was increased from 1 wt% to 50 wt%.¹³⁸ Recently Hilburg *et al.* described their work related to thermoplastic lignin nanocomposite synthesis. In this study the authors synthesized polystyrene and poly(methyl methacrylate) grafted lignin polymers through atom-transfer radical polymerization using a lignin microinitiator (Scheme 12).¹³⁹ They reported an increase in the T_g s (measured from the softening temperatures obtained by



Scheme 11 Synthesis of poly(*N*-isopropylacrylamide) grafted lignin reported by Kim and Kadla.¹²⁷



Scheme 12 Synthesis of polystyrene grafted lignin.¹³⁴

DMA) of the grafted polymers by 27 °C and 15 °C for the poly-(methyl methacrylate) and polystyrene grafted lignins respectively compared to the corresponding homopolymers. This increase in the T_g can be attributed to the strong interaction between the synthetic polymer matrix and lignin. The higher increase in T_g in the case of poly(methyl methacrylate) grafted lignin copolymers can be described as a result of the stronger intermolecular interactions due to intermolecular hydrogen bonds.

In order to create new lignin copolymers produced from SKL with controlled characteristics and increased thermal stability, a novel approach was used to systematically protect the phenolic hydroxyl groups of SKL and copolymerize it with 4,4'-difluorodiphenyl sulfone (DFDPS). This method not only provided better thermal properties and uniform molecular weight distributions of copolymers but also provided a means of altering the properties of an otherwise intractable biopolymer.¹⁴⁰ Overall, lignin has been successfully copolymerized with different synthetic polymers. The thermal properties of these bio-based copolymers were found to be strongly depended on the lignin used for the procedure. However, some of the superior thermally stabilized polymers show a reduction in thermal stability as a result of lignin incorporation. The bio-based copolymers can either form a single phase or a multi phase copolymer depending on the compatibility of the lignin segment with the commercial polymer segment. As such, a single or two different T_{g} s can be observed for various systems.

Lignin polymer blends

Polymer blends can either be miscible or immiscible. Overall, miscibility of two polymers is in general entropically unfavourable unless the polymers involved possess some form of intermolecular interaction. This makes the enthalpy of mixing sufficiently negative to overcome the opposing entropic considerations.¹⁴³ The T_g of a polymer blend depends on the type of intermolecular interaction of the component polymers. In a binary polymer blend if the two components are completely

miscible the blend shows a composition dependent T_g . If the polymers are compatible with each other but not completely miscible, two different T_g s can be observed depending on the composition of the blend. However, if the two polymers of a binary blend are immiscible with each other, the resultant blend shows two different T_g s which are very close to the T_g s of the starting polymers and those do not change with a change in composition.¹⁴⁴ In the case of miscible and compatible blends and depending on the strength of the intermolecular interactions of the component polymers, the T_g varies.

In short, the $T_{\rm g}$ of a polymer blend depends on the $T_{\rm g}$ of each component of the blend, the weight fractions of the individual components of the blend and the thermodynamics of the intermolecular interactions between them.^{58,141,142,145-147} In an effort to unify these variables, Lu and Weiss proposed an empirical formula (Chart 1A) to express the $T_{\rm g}$ of a binary polymer mixture.^{45,141}

Lignin can be blended with other synthetic polymers in two ways, either alone or after derivatization through chemical modifications. The T_{gs} of the resultant blends vary depending on the intermolecular interaction between lignin or the lignin derivative and the other polymer.

The blending of SKL with synthetic polymers has been used to prepare a better thermoplastic lignin based material.¹¹ Also, the alkylation of KL has been used to modulate its thermal and chemical reactivity. Sarkanen et al. reported the blending of alkylated KL with aliphatic polyesters.¹⁴⁸ The alkylated KL functioned as a plasticizer. As a result a distinct reduction in the $T_{\rm g}$ was observed. Generally, the preparation of miscible polymer blends depends on the exothermic interactions between the components being mixed. The blend composition affects the $T_{\rm g}$ because of the varying intermolecular interactions.¹⁴⁸ They also observed that the miscible low- $T_{\rm g}$ polymers are more efficient when their interactions with the alkylated KL components are minimized.¹⁴⁹ For example, acylated lignins are plasticized using poly(ethylene glycol), but the blends are less compatible than those of their alkylated counterparts.¹⁴⁹ In 2011, Chen and coworkers reported their research work regarding the thermal properties of lignin and dodecyl lignin along with their respective polypropylene

blends. The authors examined the thermal degradation of the polymer blends by TGA in the temperature range 100 °C-600 °C using a 20 °C min⁻¹ heating rate under a nitrogen atmosphere.¹⁵⁰ The thermal stability of the lignin polypropylene (PP) blend was found to be better (irrespective of the fact that underivatized lignin or alkylated lignin had been used for the blend preparation) than the natural polymer itself. This was attributed to a synergistic effect originating from the charring of the lignin and the hydrocarbon radicals formed from polypropylene during the thermal degradation. The char yield was also seen to increase with an increase in the weight fraction of lignin present in the blend. The authors also found that the polymer blend made from alkylated lignin had a marginally better thermal stability compared to the underivatized lignin (10% weight loss occurred at 200 °C for the underivatized lignin sample while it occurred at 215 °C for the alkylated lignin). However, due to the presence of a higher weight fraction of aromatic groups, underivatized lignin showed a higher amount of char yield (60%) while the alkylated lignin showed a comparatively lower amount of char yield (45%).¹⁵⁰ The incorporation of the long chain dodecyl group on the lignin makes it more compatible with PP, which in turn is reflected in the better thermal stability of the alkylated lignin PP blend.

Sadeghifar and Argyropoulos have recently shown that the phenolic hydroxyl groups play an important role in imparting antioxidant properties to lignin.¹⁵¹ Using fractionation and methylation studies on KL it was observed that the acetone soluble KL displayed considerably augmented antioxidant characteristics compared to its methylated derivative. More specifically, it was shown that by selectively masking the phenolic groups the antioxidant properties of KL were modulated. Methylation was also shown to affect the thermal stability of its blends with polyethylene (PE) reducing the thermal degradation temperature of PE significantly by using oxidation induction temperature (OIT) measurements.

High-density polyethylene (HDPE) is a nonpolar hydrocarbon based synthetic polymer. Hence it is expected that HDPE would form an incompatible blend when mixed with lignin. The melting temperature of HDPE deviated slightly on blending with 10 wt% of straw lignin and remained almost unchanged on increasing the amount of lignin to 20 wt%.¹⁵² The DMA data actually showed no change in T_g (-115 °C) of HDPE upon blending with lignin (10% w/w) even on increasing the amount of lignin to 20% w/w.¹⁵² As anticipated, the unaltered melting temperatures and T_{gs} were most likely due to the immiscibility of HDPE and lignin. Similar results were also obtained when nonpolar amorphous polystyrene was blended with straw lignin.¹⁵²

The interactions of lignin with different polar and nonpolar synthetic polymers were examined in studies where the authors blended HKL with different synthetic polymers.¹⁴³ More specifically, lignin blends with poly(ethylene oxide) (PEO), poly(ethylene terephthalate) (PET), PP and poly(vinyl alcohol) (PVA) (Fig. 4) have been studied.¹⁴³ The lignin/PEO and lignin/PET systems showed a single, composition dependent, T_{α} , which decreased with increasing the amount of synthetic polymers in the blend indicative of complete component miscibility. In both cases, the strong hydrogen bonds between the hydroxyl groups of lignin and the ether groups (for the case of PEO) and carbonyl groups (for the case of PET) promoted polymer miscibility.⁴⁴ The change in T_{g} in the lignin/PEO system was found to be more prominent than that in the lignin/PET system. Using the Lu-Weiss equation (Chart 1A), the authors showed that the effect of k exceeded the effect of A while in the case of the lignin/PEO system the effect of A exceeded the effect of k. These data suggest that despite the fact that both PEO and PET possess suitable functional groups to form hydrogen bonds with lignin, the intermolecular interactions between lignin and PEO are stronger than those between lignin and PET. As such, a higher reduction in T_{g} was observed in the case of the lignin/PEO system. These contentions were also supported by independent FT-IR data.143

Lignin/PP and lignin/PVA blend systems showed two separate T_{g} s indicating the presence of a two-phase system. Being nonpolar PP does not offer sufficient intermolecular interactions with the polar lignin resulting in immiscible polymer blends.¹⁴³ However, it has been shown that there are strong intermolecular interactions (hydrogen bonds) between lignin and PVA.¹⁵³ Despite this, these two polymers were found to be immiscible, however, no rationalization was offered. One possibility could be that the crystalline regions of PVA generated due to strong intra and intermolecular hydrogen bonds may have restricted its proper mixing with lignin. In another study Kubo and Kadla showed that the phenolic hydroxyl groups of lignin contributed more towards intermolecular hydrogen bonding compared to the aliphatic hydroxyl groups.¹⁵⁴ This is understandable due to the higher acidity of the phenolic hydroxyl groups. In the same report the authors discussed the thermal properties of PEO lignin and methylated lignin blends respectively. Both systems showed single, composition dependent T_{g} s due to the complete miscibility of the polymers with the homogeneous amorphous phase. However, upon examination the authors found that the polymerpolymer interaction factor for the lignin-PEO blends was higher compared to that of the methylated lignin-PEO

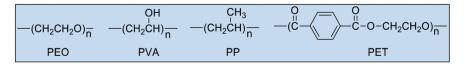


Fig. 4 Synthetic polymers used to make lignin blends by Kadla and Kubo.¹⁴³

systems. As the phenolic hydroxyl groups of the methylated lignin were completely masked by methylation, their propensities to form inter and intramolecular hydrogen bonding reduced dramatically. As such the intermolecular interaction between HKL and PEO was higher than that of the methylated derivative. This was also reflected on the A values of the systems. HKL/PEO blends showed a higher A value compared to methylated HKL/PEO blends (A of HKL/PEO = -170 and A of methylated HKL/PEO = -193) pointing out to the former having a higher tendency to form intra and intermolecular hydrogen bonds.¹⁵⁴ On the other hand, methylated HKL showed higher molecular mobility (since the intermolecular hydrogen bonds were eliminated) compared to HKL as indicated by their respective $T_{\rm g}$ s. HKL showed a $T_{\rm g}$ of 106 °C while methylated HKL showed a T_{g} of 86 °C. As such, despite the fact that the methylated HKL showed lower intermolecular interactions with PEO the reduction in the T_{g} in the methylated HKL/PEO blend was comparable to that of the HKL/PEO system. Blends of 75% (w/w) of HKL and 25% (w/w) PEO showed a 68 °C reduction in the $T_{\rm g}$ compared to pure HKL, while blends of 75% (w/w) methylated HKL and 25% (w/w) PEO showed a 73 °C reduction in $T_{\rm g}$ compared to methylated HKL. It can therefore be concluded that the T_{g} of a blend primarily depends on the miscibility (intermolecular interactions) of its components. However, it is also dependent on the molecular environment and the nature of the component polymers.

In other studies, Kubo and Kadla examined the interaction of different types of lignins namely OSL, HKL and SKL with PEO and compared their degrees of interaction and the ensuing changes in the $T_{\rm g}$ s.^{143,155,156} In all cases the DSC thermograms (scanned between -90 °C and 200 °C at a heating rate of 20 °C min⁻¹) a single compositional dependent $T_{\rm g}$ for each blend was evident based on the actual mixing efficiency of the polymers at a molecular level. Overall, the Gordon-Taylor and Kwei equation (Chart 1) provided a good fit for all three types of lignin blends with PEO. Using additional computations, the authors showed that among the three different types of lignin OSL had the greatest propensity to form intermolecular interactions with PEO since the A value for this system was (-147) compared to HKL (-170) and SKL (-269). The strength of the intermolecular interactions of OSL and HKL were the same as both showed the same k value (0.37), while SKL showed a smaller k value (0.27). The greater interaction between OSL and PEO was attributed to its ability to form more intermolecular hydrogen bonds. Despite the fact that OSL and HKL contained approximately the same amounts of phenolic hydroxyl groups (4.3 mmol g^{-1}), which was somewhat higher than those present in SKL (3.8 mmol g^{-1}), OSL had a higher amount of ketone groups. This was considered by the authors as pivotal in augmenting its interactions with PEO.

On the other hand SKL is a more condensed (sterically hindered) structure compared to OSL and HKL. As such, its interaction with PEO was the least. This was also supported by the calculated interaction energy density values.

The above results and knowledge were then applied towards creating effective lignin-synthetic polymer blend systems aimed at carbon fiber preparation. Due to immiscibility and the ensuing phase separation, the lignin-PP blends formed hollow core fibers. SEM analyses showed the presence of pores both on the surface and the core of the carbon fibers made from lignin-PP blends.^{157,158} On the other hand, no pores were observed for carbon fibers generated from lignin-PET blends since the two polymers were completely miscible.¹⁵⁷ Young's modulus and elongation at break of the carbon fibers prepared from lignin-PP blends containing 5% (w/w) of PP were comparable to that of the carbon fibers made from lignin itself. However, the mechanical properties dropped dramatically with an increase of the PP content in the blend.¹⁵⁷ Increasing the amount of PP created more pores in the material, which certainly resulted in the deterioration of the mechanical properties. The tensile strength and the modulus of the carbon fibers generated from lignin-PET blends (95% (w/w) lignin) were comparable to that of the lignin homofiber and improved with increasing PET content.157

In their earlier work, Kadla and Kubo showed that PEO formed the best blends with lignin and good fibers were generated from HKL/PEO and OSL/PEO blends while SKL/PEO blends could not form fibers.¹⁵⁹ Due to its condensed structure SKL/PEO blends required a higher temperature to mix, which was higher than its degradation temperature. Overall the spinability of the lignin-PEO blends was found to be better than the lignin homofiber. However, since OSL is of a lower $T_{\rm g}$ the fibres spun from OSL/PEO blends were unstable during the carbonization step. Only HKL/PEO blends (95% (w/w)) HKL were able to form carbon fibers. Notably, above 5% (w/w) PEO, the system became thermally unstable. The resulting carbon fibres showed comparable tensile strengths and modulus with the lignin homo-fibre. Unfortunately, these values were seen to reduce with increasing amounts of lignin.159

Poly(L-lactic acid) (PLLA) is a semi-crystalline biodegradable polymer with the melting point of the crystalline phase being at 169.9 °C and the $T_{\rm g}$ of the amorphous phase at 63.4 °C. Hence it has potential to form a completely green system when blended with lignin. In this context Li et al. described their efforts on PLLA blends.¹⁶⁰ The high crystallinity of PLLA is responsible for its poor processing ability. As such PLLA was mixed with different proportions of hardwood lignin manually and moulded in a compression press at 200 °C. The blends showed a distinct reduction in both T_{g} and the melting temperature indicating the presence of strong intermolecular interactions between the two polymers. These reductions increased with an increase in the amount of lignin present in the blend. However, the authors were unable to determine the initial $T_{\rm g}$ of the hardwood lignin sample. FT-IR studies of the blends clearly showed the presence of intermolecular hydrogen bonds between the phenolic hydroxyl groups of lignin and the carbonyl oxygen of PLLA, which was attributed as being responsible for the formation of a miscible blend and the observed reduction on $T_{\rm g}$. The tensile strength and elongation at break

decreased dramatically with an increase in the lignin content in the blend. However, the modulus of the blend remained comparable to the starting PLLA sample up to 20% (w/w) lignin incorporation.¹⁶⁰ Despite the fact that the mechanical properties of the blends deteriorated dramatically with the incorporation of lignin the ease of processing encouraged the authors to create low lignin containing blends (20% (w/w) lignin).

Similar to lignin, lignin derivatives can form thermoplastic blends with synthetic polymers. Among the various lignin derivatives, blends of lignin esters with synthetic polymers have been extensively studied. Fully substituted OSL esters can form miscible blends with PCL with miscibility strongly depending on the number of carbons present in the ester side chain.¹⁶¹ The blends of OSL acetate (OSL-Ac), propionate (OSL-Pr), butyrate (OSL-Bu) and valerate (OSL-Va) have been examined.¹⁶¹ DSC thermograms showed that the OSL-Ac/PCL system was not particularly miscible, with the blend being immiscible when the amount of OSL-Ac was increased to 50% (w/w). On the other hand OSL-Pr/PCL, OSL-Bu/PCL and OSL-Va/PCL blends showed a single, composition dependent T_{α} which generally increased with an increase in the lignin ester content of the blend.¹⁶¹ It can thus be concluded that the miscibility improves with an increase in the chain length of the ester group. As the phenolic hydroxyl groups were completely masked by esterification no hydrogen bond interactions were observed via FT-IR spectral studies. As the chain length of the ester side group was extended, the structural similarity between lignin esters and PCL increased. This was rationalized on the basis that the highly crystalline nature of PCL was disrupted with the incorporation of variable chain length esters. As such the OSL-Va/PCL and OSL-Bu/PCL blends showed better miscibility compared to OSL-Ac and OSL-Pr/PCL. Mechanical property studies showed that all blend samples had inferior tensile strength, modulus and elongation at break compared to the starting PCL, but improved as the chain length of the ester side group increased.¹⁶¹ Overall, blending of lignin with synthetic polymers provides a powerful and convenient pathway to generate new materials with improved property/cost performance.¹⁶² Since most blended polymers are immiscible, efforts towards promoting compatibilization are required to obtain maximum synergy.

The addition of low-molecular-weight compounds that may function as actual compatibilizers was examined in conjunction with the creation of covalent crosslinking.¹⁶³ Zhong and Sun have reported on blends of MDI, soy protein isolates (SPI), polycaprolactone (PCL),¹⁶⁴ and poly(ethylene-*co*-ethyl acrylate*co*-maleic anhydride).¹⁶⁵ All these compatibilized blends exhibited lower water absorption. The SPI/PCL blend compatibilized with 2% (w/w) MDI showed maximum values of tensile strength, elongation at break, Young's modulus, and toughness. Furthermore, Huang *et al.* reported that the blends of SPI, KL and MDI resulted in improving the strength properties of the ensuing material.¹⁶⁶ Endothermic peaks observed *via* DSC studies apparent in the low temperature range of 88 to 77 °C were attributed to the glass-transition temperature of SPI

Lignin is considered as a suitable filler for polymers due to its abundance, low cost, low density, high thermal stability and high reactivity. These qualities make it a better filler compared to other organic and inorganic alternatives. Furthermore, the incorporation of lignin could synergistically add to the polymer's cost effectiveness, biodegradable characteristics, thermal and photo stability.¹⁶⁷ Recent published data have shown that the self-association of lignin also affects the thermal properties of a polymer and its blends with it.^{168,169} Recently, the effect of KL on protein aggregation was reported by Sakunkittiyut and co-workers. Fish protein powder was blended with 30% glycerol and 0-70% (w/w) KL. Then, these blends were thermo-formed by moulding. The addition of KL increased the protein solubility and the mechanical properties of the material while it decreased its water absorption. It also resulted in a decrease in the viscosity of the protein blends as determined by capillary rheometry. KL was thus suggested as a suitable alternate additive for the enlargement of the protein thermal processing window.170

Polystyrene blends with KL and the associated changes caused by chemical modifications of it were studied by Lisperguer and his group.¹⁷¹ KL was obtained from *Eucalyptus globulus* and *Eucalyptus nitens*. The lignin was isolated by acid precipitation and chemically modified using maleic anhydride. This lignin and its derivatives were then incorporated into recycled PS at 2, 5, and 10% (w/w) using a melt-blending process. DSC measurements showed that the T_g values of the blends were higher than those of the virgin PS. Furthermore; TGA studies revealed minor improvements in the thermal stability of PS when lignin was incorporated at low levels.

At this point it can be concluded that the mutual interaction and miscibility of the component polymers governs the $T_{\rm g}$ of the polymer blend. Synthetic polymers containing polar groups offer the possibility of creating intermolecular hydrogen bonds with lignin while nonpolar synthetic polymers generally form immiscible blends which show two distinct $T_{\rm g}$ s for the two immiscible phases.¹⁷²

Lignin synthetic polymer composites

Polymer composites are generally obtained by reinforcing either a natural or a synthetic polymer matrix with reinforcing synthetic (glass, carbon) or natural (hemp, flex, pine needles, lignin, bagasse *etc.*) fibres or particles.^{20,173-175} Due to their superior mechanical strength, durability and light weight, polymer composites are widely used for aerospace, automotive, military, sports and construction applications.¹⁷⁶ To this effect, lignin has been explored used as a reinforcing material within a synthetic polymer matrix for composite preparation.¹⁷⁷ In their studies Barzegari and co-authors prepared PS lignin composites with varying contents (20%, 40%, 60%,

80%) of Indulin lignin (SKL) by the process of melt mixing.178,179 While PS is an aromatic rich amorphous polymer (similar to lignin) the polarity differences between them make them only partially compatible with each other. The compatibility, however, was seen to increase with an increasing amount of lignin in the mixture.¹⁸⁰ TGA studies showed that the thermal stability of the composite material improved significantly irrespective of the lignin content. The presence of free radical quenching functional groups in lignin has been invoked as the reason for its antioxidant thermal stabilizing abilities.40,181 As such lignin prevented the thermal degradation of polystyrene (mainly caused by free radical degradation) in the composite and improved the thermal stability in the thermoplastic.¹⁷⁸ DSC thermograms of the material showed a single T_g , close to that of pure lignin. DMA studies of the composite material showed that the mechanical properties improved with the introduction of lignin in the polystyrene matrix. The storage modulus increased from 1.24 GPa to 2.25 GPa when 80% (w/w) lignin was introduced. At higher temperatures PS showed a sharp reduction in its storage modulus and this was also reflected in the storage modulus of its blends with KL. The storage modulus was also found to be increased with the increasing content of lignin as a result of increasing chain entanglement. Hence, the incorporation of lignin in PS composites not only improved the thermal stability of polystyrene but it also improved its viscoelastic properties. In early 2000, Thielemans and Wool reported their work regarding the preparation of thermoset composites using KL fibers and acrylated epoxidized soybean oil/styrene (AESO/ styrene) polymer matrices.^{182,183} In this study the authors modified the lignin through esterification so as to make it more compatible with styrene. They found that lignin butyrate showed the best solubility with styrene but acetylated, methacrylated and propionated lignins showed partial solubility. Incorporation of lignin derivatives in the polymer matrix showed two effects. In the case of densely cross-linked materials, butyrated lignin improved the mechanical properties of the composites while in the case of less densely crosslinked substances, butyrated lignin acted as a plasticizer.

Averous *et al.* have explored the mechanical and thermal properties of bio-composites whose main matrix was the bio-degradable copolymer polybutylene adipate-*co*-terephthalate (PBAT) with lignocellulose fillers arising from an industrial fractionation process using wheat straw. The addition of the lignocellulosic fillers was found to provide a slight increase in the T_g of the matrix most likely due to intermolecular interactions between the filler's hydroxyl groups and the carbonyl groups of the PBAT ester. Such interactions would likely reduce the polymer mobility which will be reflected in augmented T_g values.¹⁸⁴

In a number of instances the differences in polarity between lignin and nonpolar polyolefins have been held responsible for the weak mechanical properties of its composites with PE and PP.¹⁸⁵⁻¹⁸⁷ However, in their studies, Sahoo *et al.* showed that a commercial lignin based material, Arboform F 45 (55% alkali lignin obtained from the paper industry and 45% ground plant particles like hemp, flax, wood chips) is compatible with the polar polymer polybutylene succinate (PBS).^{188,189} DSC studies showed that the $T_{\rm g}$ of the composite materials increased with increasing lignin contents. This was attributed to strong positive interactions occurring between the polymer matrix and the lignin based fillers. The formation of physical crosslinking through the generation of strong hydrogen bonds between the lignin hydroxyl groups and carbonyl oxygens of PBS established restrictions on the segmental motion of the polymer chains. As such an increase in the T_{g} was observed. Conversely, samples loaded with 65% (w/w) lignin fillers showed two distinct T_ss corresponding to the polymer matrix and biomaterial filler respectively. The higher loading of lignin was thought to have been responsible for the apparent phase separation observed within the composite. The authors also observed an increase in the storage modulus of the composite compared to pure PBS. They also demonstrated that the high thermal stability (measured by TGA) of PBS (degradation onset 306.4 °C) was somewhat compromised by the addition of a lignin filler whose onset of degradation was at 179 °C. The composite was also found to be generating a great amount of char after being heated in the TGA for up to 600 °C. This characteristic pointed out that the incorporation of lignin could improve the flame retardancy of the composite.

The study reported by Canetti and Bertini¹⁹⁰ showed that the high thermal stability of PET was compromised in a composite containing 20% (w/w) hydrolytic lignin. However, the authors also showed that when the thermal stability was examined in an atmosphere of air the lignin was oxidized to form a carbon rich char coating on the composite material. As such air cannot enter the bulk of the composite material and consequently the reduction in the molecular weight *via* thermal degradation pathways was found to be significantly lower.

The curing agents used with epoxy resins (amines and acids) have recently been documented as being toxic posing specific health hazards. As such in their article Khalil and his group showed that the phenolic hydroxyl groups of lignin can offer to it the characteristics of a green curing agent for epoxy resins hardening it in various composite applications.¹⁹¹ The authors used lignin obtained from soda-anthraquinone black liquor produced from the pulping of the fiber of oil palm empty fruit. This study showed that the initial thermal stability (measured by TGA) of the epoxy cured with lignin (onset decomposition temperature 239 °C with 15% lignin incorporation) improved significantly compared to the thermal stability of the epoxy cured with amine (onset decomposition temperature 152 °C). In contrast, amine-cured lignin showed better heat resistance compared to lignin-cured epoxy at elevated temperatures. 50% weight loss of amine-cured lignin took place at 389 °C while the same weight loss temperature for lignin-cured epoxy varied between 345 °C and 363 °C. The increase in the crosslinking density in amine-cured epoxy was used to rationalize its higher thermal stability. Increasing the lignin content showed higher onset decomposition temperatures. However, beyond 25% (w/w) lignin the thermal stability gradually deteriorated. Therefore an optimum lignin loading

was found to be essential for best thermal stability. Subsequently, Yin *et al.* also showed that lignin (enzymatic hydrolysis from corn straw) could be used as a curing agent for epoxy resins. Not surprisingly, the curing temperature of the epoxy resin was found to reduce significantly in the presence of amine curing agents.¹⁹² For example, epoxy resins could be cured at 174 °C when mixed with 1 equivalent of lignin, while the curing temperature reduced to 110 °C when 0.5 equivalents of polyamine was added to the epoxy lignin system.

Biocomposites based on a ternary system containing SKL (Indulin AT), PLLA and PEG have also been reported.¹⁹³ The effects of composition on the overall thermal properties of PLLA/PEG systems were investigated using DSC and TGA. It was evident that varying the amount of PEG as well as their molecular weight did not significantly affect the melting point (T_m) of the PLLA phase. On the other hand, a slight decrease in the T_m of the PEG phase was observed for higher molecular weight PEG. Moreover, the crystallinity of the PEG phase showed a composition-dependent behaviour since the enthalpy of fusion for the PEG phase increased with increasing its content in the blends.¹⁹³

Košíková *et al.* studied the sulfur-free lignin derived from the methanol-based organosolv pulping of spruce wood.¹⁹⁴ To elucidate the effect of lignin, the tensile strength and elongation at break of polypropylene films containing 2–10% (w/w) of spruce OSL and/or beech wood pre-hydrolysis lignin were compared with lignin-free polymers.¹⁹⁴ The interaction of PP with lignin became evident from the comparison of differential thermal analysis (DTA) curves of pure PP and PP containing 2% (w/w) lignin. The latter was shown to exhibit an exothermic peak starting at 200 °C. The presence of this peak in DSC thermograms of lignin-modified PP was attributed to a chemical interaction between PP and lignin occurring during the thermal processing of the composite blend.¹⁹⁴

Styrene butadiene rubbers (SBR) are well known for their applications in tire, construction, and shoe industries. Carbon black is often used as a reinforcing filler during the compounding of SBR. However, carbon black has some documented health issues with its main source being petrochemical based. In efforts to locate an alternative for this reinforcing filler, Xiao et al. used lignin along with layered double hydroxide (LDH) formed by magnesium nitrate and aluminum nitrate.¹⁹⁵ Thermal property studies showed that the T_g of LDH-lignin filled SBR remained unchanged from pure SBR. Surprisingly, the authors report that the $T_{\rm g}$ did not change with variable amounts of lignin in the rubber, which maintained its elastic properties. TGA studies showed that at 10% (w/w) lignin contents the thermal degradation temperature of LDG-lignin filled SBR was lower than that of pure SBR. This was due to the lower thermal stability of the lignin compared to SBR. However, at 50% (w/w) lignin contents the degradation temperature of LDG-lignin filled SBR was almost 11 to 18 °C higher than that of pure SBR. At higher temperatures the dispersion of LDGlignin in the SBR matrix was much better. This formed a protective barrier on the polymers restricting the release of the volatile materials formed during the degradation.

Recently El-Zawawy *et al.* reported their studies regarding the formation of lignin (obtained from the black liquor of alkaline pulping of rice straw) and Co(II) lignin complexes used in filled PS composites.¹⁹⁶ As per previous studies the lignin was found to be compatible with PS since DSC showed a single T_g . The compatibility improved further when a lignin Co(II) complex was used as the filler. The polarity of the lignin sample was found to be reduced as the bare hydroxyl groups complexed with Co²⁺ ions. A T_g closer to pure PS confirmed the better compatibility of the lignin Co(II) complex with PS. Stiubianu and his group has shown that although lignin displays some interactions with polysiloxane, in a composite of a polysiloxane matrix filled with lignin, the biopolymer itself did not affect the thermal behaviour of the polymer.¹⁹⁷

At this point it is reasonable to conclude that the lignin can be used as a reinforcing material along with a synthetic polymer matrix for composite applications. The chemical structure and physical properties of the used lignin in the creation of the composite strongly influence the properties of the end product.

Conclusions

This study offers a comprehensive overview of the thermal properties of lignin-based copolymers, blends and composites. The chemical structure and physical properties of the starting lignin considerably influence the thermal properties of these bio-based materials. Due to its aromatic rich structure, lignin generally improves the thermal stabilities of copolymers, blends and composite materials with a few exceptions. The phenolic hydroxyl rich structure of lignin offers the possibility to create intermolecular hydrogen bonds with polar polymers containing electronegative groups. This intermolecular interaction not only helps the lignin to be compatible with polar synthetic polymers but also influences the T_{g} . Generally an increase in the T_{g} is observed when lignin is treated with other polar synthetic polymers as a result of intermolecular hydrogen bonds. Its rigid aromatic rich structure also contributes towards augmenting T_{g} s. Lignin usually forms incompatible systems when mixed with a nonpolar synthetic polymer, hence the clear presence of multiple phases is observed. Such binary systems generally show two separate T_{g} s for their respective phases.

Recent advances in the field of biopolymer processing are highly promising for the design of sustainable, low cost materials. Rational next steps for further developments need to be focused on facile methods that offer effective lignin fractionation, facile chemical modifications and copolymerization techniques. All of the above need to be coupled with detailed evaluations of the polymer and other physicochemical characteristics of these materials. These studies may further propel our knowledge of effectively modulating the thermal and processing characteristics of lignin, its blends and its copolymers *via* cost effective and environmentally sustainable technologies.

Abbreviations

AQ-Flax	Anthraquinone flax
BRPF	Butanol biorefinery residue
CEM	Complex electric modulus
CL	ε-Caprolactone
DMSO	Dimethyl sulfoxide
DSC	Differential scanning calorimetry
EHL	Enzymatic hydrolysis lignin
ERPF	Ethanol biorefinery residue
HBPEA	Highly branched poly(ester-amine)s
HDI	Hexamethylene diisocyanate
HDPE	High-density polyethylene
ННРА	Hexahydrophthalic anhydride
HKL	Hardwood kraft lignin
SKL	Softwood kraft lignin
KL	Kraft lignin
KLCL	Kraft lignin polycaprolactone copolymers
LOAP	Lignin/oleic acid macro polyol
LPU	Lignin based polyurethanes
LRPF	Lactic acid biorefinery residue
MDI	Methylene diphenyl diisocyanate
OSL	Organosolv lignin
OSL-AC	Organosolv lignin acetate
OSL-Bu	Organosolv butyrate
OSL-PR	Organosolv propionate
OSL-Va	Organosolv valerate
PBD	Polybutadiene
PCL	Lignin-based polycaprolactone
PEG	Polyethylene glycol
PEO	Poly(ethylene oxide)
PEO-Lignin	Poly(ethylene oxide)
PET	Poly(ethylene terephthalate)
$T_{ m g}$	Glass transition temperature
PLLA	Poly(L-lactic acid)
PP	Polypropylene
PU	Polyurethane
PVA	Poly(vinyl alcohol)
SBR	Styrene butadiene rubber
SL	Softwood lignin
S _N Ar	Substitution nucleophilic aromatic
SPI	Soy protein isolate
TDI	Toluene diisocyanate
TDI-HTPB	2,5-Toluene diisocyanate-hydroxy terminated
	polybutadiene
TGA	Thermogravimetric analysis
THF	Tetrahydrofuran

Notes and references

- 1 F. F. George, *Engineering Plastics and Their Commercial Development*, American Chemical Society, 1969.
- 2 L. Maisonneuve, T. Lebarbe, E. Grauab and H. Cramail, *Polym. Chem.*, 2013, 4, 5472–5517.

- 3 *Handbook of Thermoplastics*, ed. Q. Olabisi, Marcel, New York, 1998.
- 4 E. N. Peters, in *Desk Reference of Polymer Characterization and Analysis*, ed. R. F. Brady, American Chemical Society, Washington, DC, 2002.
- 5 E. N. Peters, in *Handbook of Materials Selection*, ed. M. Kutz, John Wiley & Sons, 2002.
- 6 S. A. Baeurle, A. Hotta and A. A. Gusev, *Polymer*, 2006, 47, 6243–6253.
- 7 R. C. Dante, D. A. Santamaria and J. M. Gil, *J. Appl. Polym. Sci.*, 2009, **114**, 4059–4065.
- 8 S. Y. Lin, in *Springer Series in Wood Science*, ed. C. W. Dence, Springer, Berlin, 1992.
- 9 R. Whetten and R. Sederoff, *Plant Cell*, 1995, 7, 1001–1013.
- 10 A. U. Buranov and G. Mazza, *Ind. Crops Prod.*, 2008, 28, 237–259.
- Lignin: Occurrence, Formation, Structure and Reactions, ed. K. V. Sarkanen and C. H. Ludwig, Wiley-Interscience, New York, 1971.
- F. G. Calvo-Flores and J. A. Dobado, *ChemSusChem*, 2010, 3, 1227–1235.
- 13 M. P. Pandey and C. S. Kim, *Chem. Eng. Technol.*, 2011, 34, 29-41.
- 14 R. Vanholme, K. Morreel and J. R. W. Boerjan, *Curr. Opin. Plant Biol.*, 2008, **11**, 278–285.
- 15 B. Lochab, S. Shuklaa and I. K. Varmab, *RSC Adv.*, 2014, 4, 21712–21753.
- 16 K. K. Pandey, J. Appl. Polym. Sci., 1999, 71, 1969–1975.
- 17 C.-M. Popescu, G. Singurel, M.-C. Popescu, C. Vasile, D. S. Argyropoulos and S. Willfor, *Carbohydr. Polym.*, 2009, 77, 851–857.
- 18 R. Vanholme, B. Demedts, K. Morreel, J. Ralph and W. Boerjan, *Plant Physiol.*, 2010, 153, 895–905.
- 19 J. C. Dominguez, M. Oliet, M. V. Alonso, M. A. Gilarranz and F. Rodriguez, *Ind. Crops Prod.*, 2008, **27**, 150–156.
- 20 V. K. Thakur, M. K. Thakur, P. Raghavan and M. R. Kessler, ACS Sustainable Chem. Eng., 2014, 2, 1072– 1092.
- 21 D. M. Alonso, J. Q. Bond and J. A. Dumesic, *Green Chem.*, 2010, **12**, 1493–1513.
- 22 J. L. Faulon and P. G. Hatcher, *Energy Fuels*, 1994, **8**, 402–407.
- 23 J. Zakzeski, P. C. A. Bruijnincx, A. L. Jongerius and B. M. Weckhuysen, *Chem. Rev.*, 2010, **110**, 3552–3599.
- 24 E. Dorrestijin, L. J. J. Laarhoven, I. W. C. E. Arends and P. Mulder, *J. Anal. Appl. Pyrolysis*, 2000, **54**, 153–192.
- 25 A. Tejado, C. Peña, J. Labidi, J. M. Echeverria and I. Mondragon, *Bioresour. Technol.*, 2007, **98**, 1655–1663.
- 26 A. Vishtal and A. Kraslawski, *Bioresources*, 2011, 6, 3547– 3568.
- 27 J. D. Gargulak and S. E. Lebo, in *ACS Symposium Series* 742, ed. W. G. Glasser, R. A. Northey and T. P. Schultz, American Chemical Society, Washington, DC, 1999, pp. 304–320.

Critical Review

- 28 F. Juan and Z. Huaiyu, *Chin. J. Chem. Eng.*, 2008, **16**, 407–410.
- 29 J. Lora, in Monomers, Polymers and Composites from Renewable Resources, ed. M. Belgacem and A. Gandini, Elsevier, 2008, pp. 225–241.
- 30 N.-E. E. Mansouri, Q. Yuan and F. Huang, *Bioresource*, 2011, **6**, 2647–2662.
- 31 K. Wörmeyer, T. Ingram, B. Saake, G. Brunner and I. Smirnova, *Bioresour. Technol.*, 2011, **102**, 4157–4164.
- 32 A. Nadif, D. Hunkeler and P. Kauper, *Bioresour. Technol.*, 2002, 84, 49–55.
- 33 F. Xua, J.-X. Sun, R. Sun, P. Fowler and M. S. Bairdd, *Ind. Crops Prod.*, 2006, 23, 180–193.
- 34 J. H. Lora and W. G. Glasser, J. Polym. Environ., 2002, 10, 39–48.
- 35 J. J. Meister, J. Macromol. Sci., Polym. Rev., 2002, C42, 235– 289.
- 36 X. F. Sun, F. Xu, R. C. Sun, Y. X. Wang, P. Fowler and M. S. Baird, *Polym. Degrad. Stab.*, 2004, 86, 45–56.
- 37 H. Li and A. G. McDonald, Ind. Crops Prod., 2014, 62, 67– 76.
- 38 I. Brodin, E. Sjoholm and G. Gellerstedt, J. Anal. Appl. Pyrolysis, 2010, 87, 70–77.
- 39 R. A. Fenner and J. O. Lephardt, J. Agric. Food Chem., 1981, 29, 846–849.
- 40 R. Pucciariello, V. Villani, C. Bonini, M. D'Auria and T. Vetere, *Polymer*, 2004, **45**, 4159.
- 41 H. Jeong, J. Park, S. Kim, J. Lee, N. Ahn and H.-g. Roh, *Fibers Polym.*, 2013, 14, 1082–1093.
- 42 L. D. Duong, N. D. Luong, N. T. T. Binh, I. K. Park, S. H. Lee, D. S. Kim, Y. S. Lee, Y. K. Lee, B. W. Kim, K. H. Kim, H. K. Yoon, J. H. Yun and J. D. Nam, *Bioresources*, 2013, 8, 4518–4532.
- 43 C. Cui, H. Sadeghifar, S. Sen and D. Argyropoulos, *Bioresources*, 2013, 8, 864–886.
- 44 S. Kubo and J. F. Kadla, *Biomacromolecules*, 2005, 6, 2815–2821.
- 45 Y. Li and S. Sarkanen, *Macromolecules*, 2002, 35, 9707– 9715.
- 46 T. K. Kirk and R. L. Farrell, *Annu. Rev. Microbiol.*, 1987, **41**, 465–505.
- 47 R. t. Have and P. J. M. Teunissen, *Chem. Rev.*, 2001, **101**, 3397–3413.
- 48 M. H. Gold and M. Alic, Microbiol. Rev., 1993, 57, 605-622.
- 49 S. Sahoo, M. O. Seydibeyoglu, A. K. Mohanty and M. Misra, *Biomass Bioenergy*, 2011, 35, 4230–4237.
- 50 J. P. S. Aniceto, I. Portugal and C. M. Silva, *ChemSusChem*, 2012, 5, 1358–1368.
- 51 H. Sadeghifar, C. Cui and D. S. Argyropoulos, *Ind. Eng. Chem. Res.*, 2012, **51**, 16713–16720.
- 52 S. Sen, S. Patil and D. S. Argyropoulos, *Green Chem.*, 2015, 17, 1077–1087.
- 53 S. Sen, H. Sadeghifar and D. S. Argyropoulos, *Biomacromolecules*, 2013, 14, 3399–3408.
- 54 K. Hofmann and W. G. Glasser, *J. Wood Chem. Technol.*, 1993, **13**, 73–95.

- 55 S. S. Kelley, W. G. Glasser and T. C. Ward, J. Appl. Polym. Sci., 1988, 36, 759–772.
- 56 S. S. Kelley, W. G. Glasser and T. C. Ward, *J. Wood Chem. Technol.*, 1988, **8**, 341–359.
- 57 V. P. Saraf, W. G. Glasser and G. L. Wilkes, J. Appl. Polym. Sci., 1985, 30, 2207–2224.
- 58 M. Gordon and J. S. Taylor, *J. Appl. Chem.*, 1952, 493–500.
- 59 B. Ahvazi, O. Wojciechowicz, T.-M. Ton-That and J. Hawari, J. Agric. Food Chem., 2011, 59, 10505–10516.
- 60 D. S. Argyropoulos, Res. Chem. Intermed., 1995, 21, 373– 395.
- 61 Z.-H. Jiang, D. S. Argyropoulos and A. Granata, *Magn. Reson. Chem.*, 1995, 33, 375–382.
- 62 L. Mialon, A. G. Pemba and S. A. Miller, *Green Chem.*, 2010, **12**, 1704–1706.
- 63 N. T. T. Binh, N. D. Luong, D. O. Kim, S. H. Lee, B. J. Kim, Y. S. Lee and J.-D. Nam, *Compos. Interfaces*, 2009, **16**, 923– 935.
- 64 S. C. Fox and A. G. McDonald, *Bioresources*, 2010, 5(2), 990.
- 65 T. Saito, R. H. Brown, M. A. Hunt, D. L. Pickel, J. M. Pickel, J. M. Messman, F. S. Baker, M. Kellerd and A. K. Naskar, *Green Chem.*, 2012, 14, 3295–3303.
- 66 W. J. Lee, K. C. Chang and I. M. Tseng, J. Appl. Polym. Sci., 2012, 124, 4782–4788.
- 67 H. Pan, T. F. Shupe and C. Y. Hes, J. Appl. Polym. Sci., 2008, 108, 1837–1844.
- 68 T. Saito, J. H. Perkins, F. Vautard, H. M. Meyer, J. M. Messman, B. Tolnai and A. K. Naskar, *Chem-SusChem*, 2014, 7, 221–228.
- 69 G. Sivasankarapillai and A. G. McDonald, *Biomass Bio-energy*, 2011, 35, 919–931.
- 70 H. Li, G. Sivasankarapillai and A. G. McDonald, *Ind. Crops Prod.*, 2015, 67, 143–154.
- 71 D. V. Evtuguin, J. P. Andreolety and A. Gandini, *Eur. Polym. J.*, 1998, 34, 1163–1169.
- 72 Z. Guo, A. Gandini and F. Pla, *Polym. Int.*, 1992, 27, 11–22.
- 73 C. Ciobanu, M. Ungureanu, L. Ignat, D. Ungureanu and V. I. Popa, *Ind. Crops Prod.*, 2004, 20, 231–241.
- 74 J. G. Drobny, *Handbook of thermoplastic elastomers*, William Andrew Inc., 2007.
- 75 S. Sarkar and B. Adhikari, Eur. Polym. J., 2001, 37, 1391– 1401.
- 76 H. Cheradame, M. Detoisien, A. Gandini, F. Pla and G. Roux, *Br. Polym. J.*, 1989, 21, 269–275.
- 77 T. Saito, J. H. Perkins, D. C. Jackson, N. E. Trammel, M. A. Huntb and A. K. Naskar, *RSC Adv.*, 2013, 3, 21832– 21840.
- 78 T. Hatakeyama, Y. Tzuta, S. Hirose and H. Hatakeyama, *Polymer*, 2002, **43**, 1177–1182.
- 79 S. Sarkar and B. Adhikari, *Polym. Degrad. Stab.*, 2001, 73, 169–175.
- 80 L. D. Duong, G.-Y. Nam, J.-S. Oh, I.-K. Park, N. D. Luong, H.-K. Yoon, S.-H. Lee, Y. Lee, J.-H. Yun, C.-G. Lee,

S.-H. Hwang and J.-D. Nam, *Bioresources*, 2014, **9**(2), 2359–2371.

- 81 S. Laurichesse, C. Huillet and L. Avérous, *Green Chem.*, 2014, 16, 3958–3970.
- 82 S. Laurichesse and L. Avérous, Prog. Polym. Sci., 2013, 39, 1266–1290.
- 83 H. Cheradame, M. Detoisien, A. Gandini and F. Plab, Br. Polym. J., 1989, 21, 269–275.
- 84 H. Nadji, C. Bruzzèse, M. N. Belgacem, A. Benaboura and A. Gandini, *Macromol. Mater. Eng.*, 2005, **290**, 1009–1016.
- 85 H. Pohjanlehto, H. M. Setala, D. E. Kiely and A. G. McDonald, J. Appl. Polym. Sci., 2014, 131, 39714.
- 86 X. Luoa, A. Mohantya and M. Misra, Ind. Crops Prod., 2013, 47, 13–19.
- 87 Z. K. T. J. Wirpsza, Polyurethanes: chemistry, technology, and applications, E. Horwood, Chichester, New York, 1994.
- 88 K. Nakamura, T. Hatakeyama and H. Hatakeyama, *Polym. Adv. Technol.*, 1992, 3, 151–155.
- 89 H. Yoshida, R. Mörck, K. P. Kringstad and H. Hatakeyama, *Holzforschung*, 1987, 41, 171–176.
- 90 A. Gardziella and L. A. Pilato, *Phenolic Resins*, ed. A. Knop, Springer-Verlag, Berlin, Heidelberg, Germany, 2000.
- 91 M. Oilvares, J. A. Guzman, A. Natho, A. Saavedra and C. Santiago, Wood Sci. Technol., 1988, 22, 157–165.
- 92 H. Pan, *Renewable Sustainable Energy Rev.*, 2011, **15**, 3454–3463.
- 93 R. E. Ysbrandy and G. F. R. Gerischer, *Cell Chem. Technol.*, 1994, 28(2), 153–170.
- 94 R. E. Ysbrandy and G. F. R. Gerischer, *Cell Chem. Technol.*, 1997, **31**(3-4), 213–226.
- 95 A. Nada, H. Abou-Youssf and S. El-gohary, *Polym. Plast. Technol. Eng.*, 2003, 42, 689–699.
- 96 S. H. Ghaffar and M. Fan, Int. J. Adhes. Adhes., 2014, 48, 92–101.
- 97 S. H. Ghaffar and M. Fan, *Biomass Bioenergy*, 2013, 1, 1–16.
- 98 G. Vázquez, C. R. uez-Bona, S. Freire, J. González-Álvarez and G. Antorrena, *Bioresour. Technol.*, 1999, 70, 209– 214.
- 99 N. S. Cetin and N. Ozman, Int. J. Adhes. Adhes., 2002, 22, 477–480.
- 100 J.-M. Raqueza, M. Deléglisea, M.-F. Lacrampea and P. Krawczaka, *Prog. Polym. Sci.*, 2010, **35**, 487–509.
- 101 B. R. Scholze and D. Meier, J. Anal. Appl. Pyrolysis, 2001, 60, 41–54.
- 102 T. Sellers, J. H. Lora and M. Okuma, *Mokuzai Gakkaishi*, 1994, **40**, 1073–1178.
- 103 D. Stewart, Ind. Crops Prod., 2008, 27, 202-207.
- 104 N.-E. E. Mansouri and J. Salvadó, Ind. Crops Prod., 2006, 24, 8–16.
- 105 M. N. M. Ibrahim, N. Zakariaa, C. S. Sipautb, O. Sulaimanc and R. Hashime, *Carbohydr. Polym.*, 2011, 86, 112–119.
- 106 J. M. Perez, F. Rodriguez, M. V. Alonso, M. Oliet and J. M. Echeverria, *Bioresources*, 2007, 2, 270–283.

- 107 J. M. Perez, F. Rodriguez, M. V. Alonso, M. Oliet and J. C. Dominguez, *J. Therm. Anal. Calorim.*, 2009, **97**, 979– 985.
- 108 J. M. Perez, F. Rodriguez, M. V. Alonso and M. Oliet, J. Appl. Polym. Sci., 2011, 119, 2275–2282.
- 109 J. M. Perez, M. Oliet, M. V. Alonso and F. Rodriguez, *Thermochim. Acta*, 2009, **487**, 39–42.
- 110 J. M. Perez and A. Fernandez, *J. Appl. Polym. Sci.*, 2012, **123**, 3036–3045.
- 111 A. Tejado, G. Kortaberria, C. Peña, J. Labidi, J. M. Echeverría and I. Mondragon, J. Appl. Polym. Sci., 2007, 106, 2313–2319.
- 112 Y. Jin, X. Cheng and Z. Zheng, *Bioresour. Technol.*, 2010, 101, 2046–2048.
- 113 G. Liu, X. Qiu and D. Yang, *Huagong Xuebao*, 2008, **59**, 1590–1594.
- 114 M. A. Khana, S. M. Ashrafa and V. P. Malhotra, Int. J. Adhes. Adhes., 2004, 24, 485–493.
- 115 W. S. MacGregor, Ann. N. Y. Acad. Sci., 1967, 141, 3-12.
- 116 M. Turunen, L. Alvila, T. T. Pakkanen and J. Rainio, *J. Appl. Polym. Sci.*, 2003, **88**, 582–588.
- 117 W. Zhanga, Y. Maa, C. Wanga, S. Li, M. Zhanga and F. Chub, *Ind. Crops Prod.*, 2013, **43**, 326–333.
- 118 W. Zhang, Y. Ma, Y. Xu, C. Wang and F. Chu, *Int. J. Adhes. Adhes.*, 2013, **40**, 11–18.
- 119 M. Wanga, M. Leitch and C. C. Xu, *Eur. Polym. J.*, 2009, 45, 3380–3388.
- 120 L. I. Grishechko, G. Amaral-Labat, A. Szczurek, V. Fierro,
 B. N. Kuznetsov and A. Celzard, *Microporous Mesoporous Mater.*, 2013, 168, 19–29.
- 121 M. Wang, M. Leitch and C. Xu, *Eur. Polym. J.*, 2009, 45, 3380–3388.
- 122 T. Zhang, X. W. Zhang and X. L. Yan, *Colloids Surf., A*, 2011, **392**, 198.
- 123 B. Zhao, G. Chen, Y. Liu, K. Hu and R. Wu, *J. Mater. Sci. Lett.*, 2001, **20**, 859–862.
- 124 G. Sun, H. Sun, Y. Liu, B. Zhao, N. Zhu and K. Hu, *Polymer*, 2007, **48**, 330–337.
- 125 T. Malutan, R. Nicu and V. I. Popa, *Bioresource*, 2008, 3, 1371–1376.
- 126 C. Aouf, C. L. Guerneve, S. Caillol and H. e. e. Fulcrand, *Tetrahedron*, 2013, **69**, 1345–1353.
- 127 Y. S. Kim and J. F. Kadla, *Biomacromolecules*, 2010, **11**, 981–988.
- 128 N. Ding, X. Wang, Y. Tian, L. Yang, H. Chen and Z. Wang, Polym. Eng. Sci., 2013, 54(12), 2777–2784.
- 129 C. Sasakia, M. Wanakaa, H. Takagib, S. Tamurac, C. Asadaa and Y. Nakamuraa, *Ind. Crops Prod.*, 2013, 43, 757–761.
- 130 J. Qin, M. Woloctt and J. Zhang, ACS Sustainable Chem. Eng., 2014, 2, 188–193.
- 131 S. Hirose, T. Hatakeyama and H. Hatakeyama, *Procedia Chem.*, 2012, **4**, 26–33.
- 132 S. P. Maradur, C. H. Kim, S. Y. Kim, B.-H. Kim, W. C. Kim and K. S. Yang, *Synth. Met.*, 2012, **162**, 453–459.

Critical Review

- 133 W. Glasser, *Adhesives from Renewable Resources*, American Chemical society, Washington, DC, 1989.
- 134 S. S. Panesar, S. Jacobb, M. Misra and A. K. Mohantya, *Ind. Crops Prod.*, 2013, **46**, 191–196.
- 135 D. z. Yea, L. Jiang, C. Ma, M.-h. Zhang and X. Zhang, Int. J. Biol. Macromol., 2014, 63, 43-48.
- 136 Q. XingPing, K. Tsuyoshi, T. Fumihiko and W. Françoise, *Sci. China: Chem.*, 2013, **56**, 56–64.
- 137 D.-z. Ye, X.-c. Jiang, C. Xia, L. Liu and X. Zhang, *Carbohydr. Polym.*, 2012, **89**, 876–882.
- 138 Y.-L. Chung, J. V. Olsson, R. J. Li, C. W. Frank, R. M. Waymouth, S. L. Billington and E. S. Sattely, ACS Sustainable Chem. Eng., 2013, 1, 1231–1238.
- 139 S. L. Hilburg, A. N. Elder, H. Chung, R. L. Ferebee, M. R. Bockstaller and N. R. Washburn, *Polymer*, 2014, 55, 995–1003.
- 140 D. S. Argyropoulos, H. Sadeghifar, C. Cui and S. Sen, ACS Sustainable Chem. Eng., 2014, 2, 264–271.
- 141 X. Lu and R. A. Weiss, *Macromolecules*, 1992, 25, 3242–3246.
- 142 T. K. Kwei, J. Polym. Sci., Polym. Lett. Ed., 1984, 22, 307-313.
- 143 J. F. Kadla and S. Kubo, *Composites, Part A*, 2004, 35, 395–400.
- 144 W. Brostow, R. Chiu, I. M. Kalogeras and A. Vassilikou-Dova, *Mater. Lett.*, 2008, **62**, 3152–3155.
- 145 T. K. Kwei, E. M. Pearce, J. R. Pennacchia and M. Charton, *Macromolecules*, 1987, **20**, 1174–1176.
- 146 P. R. Couchman and F. E. Karasz, *Macromolecules*, 1978, **11**, 117–119.
- 147 P. R. Couchman, Macromolecules, 1983, 16, 1924-1925.
- 148 Y. Li and S. Sarkanen, *Macromolecules*, 2002, **35**, 9707–9715.
- 149 Y. Li and S. Sarkanen, *Macromolecules*, 2005, **38**, 2296–2306.
- 150 F. Chen, H. Dai, X. Dong, J. Yang and M. Zhong, *Polym. Compos.*, 2011, 32, 1019–1025.
- 151 H. Sadeghifar and D. S. Argyropoulos, ACS Sustainable Chem. Eng., 2015, 3, 349–356.
- 152 R. Pucciariello, V. Villani, C. Bonini, M. D'Auria and T. Vetere, *Polymer*, 2004, **45**, 4159–4169.
- 153 S. Kubo and J. F. Kadla, *Biomacromolecules*, 2004, 4, 561– 567.
- 154 J. F. Kadla and S. Kubo, *Macromolecules*, 2003, **36**, 7803-7811.
- 155 S. Kubo and J. F. Kadla, *Macromolecules*, 2004, **37**, 6904–6911.
- 156 S. Kubo and J. F. Kadla, *J. Appl. Polym. Sci.*, 2005, **98**, 1437–1444.
- 157 S. Kubo and J. F. Kadla, *J. Polym. Environ.*, 2005, 13, 97–105.
- 158 J. K. Kadla, S. Kubo, R. A. Venditti and R. D. Gilbert, J. Appl. Polym. Sci., 2002, 85, 1353–1355.
- 159 J. F. Kadlaa, S. Kubo, R. A. Venditti, R. D. Gilbert,
 A. L. Compere and W. Griffith, *Carbon*, 2002, 40, 2913–2920.

- 160 J. Li, Y. He and Y. Inoue, *Polym. Int.*, 2003, 52, 949– 955.
- 161 Y. Teramoto, S. Lee and T. Endo, *Soc. Polym. Sci.*, 2009, **41**, 219–227.
- 162 D. R. Paul and S. Newman, *Polymer Blends*, Academic, New York, 1978.
- 163 C. Koning, M. Van Duin, C. Pagnoulle and R. Jerome, *Prog. Polym. Sci.*, 1998, 23, 707–757.
- 164 Z. Zhong and X. S. Sun, Polymer, 2001, 42, 6961.
- 165 Z. Zhong and X. S. Sun, *J. Appl. Polym. Sci.*, 2003, **88**, 407–413.
- 166 J. Huang, L. Zhang, H. Wei and X. Cao, J. Appl. Polym. Sci., 2004, 93, 624–629.
- 167 L. Rosu, C. N. Cascaval and D. Rosu, *Polym. Test.*, 2009, 28, 296–300.
- 168 A. V. Maldhure, J. D. Ekhe and E. Deenadayalan, J. Appl. Polym. Sci., 2012, 125, 1701–1712.
- 169 L. Rosu, C. N. Cascaval and D. Rosu, *Polym. Test.*, 2009, 28, 296–300.
- 170 Y. Sakunkittiyut, T. Kunanopparat, P. Menut and S. Siriwattanayotin, J. Appl. Polym. Sci., 2013, 127, 1703– 1710.
- 171 J. Lisperguer, C. Nunez and P. Perez-Guerrero, J. Chil. Chem. Soc., 2013, 58, 1937–1940.
- 172 Y. Sakunkittiyut, T. Kunanopparat, P. Menut and S. Siriwattanayotin, J. Appl. Polym. Sci., 2013, 127, 1703– 1710.
- 173 X. Yue, F. CHen and X. Zhou, J. Macromol. Sci., Part B: Phys., 2012, 51, 242–254.
- 174 K. Chaochanchaikul, K. Jayaraman, V. Rosarpitak and N. Sombatsompop, *Bioresources*, 2012, 7, 38– 55.
- 175 J. Li, S. Li, H. Wang, Y. Yang and G. Guo, *Bioresources*, 2011, 6, 1532–1542.
- 176 W. Thielemans and R. P. Wool, *Composites, Part A*, 2004, 35, 327–338.
- 177 R. P. Wool and S. X. Sun, *Bio-based polymers and composites*, Elsevier, Amsterdam, 2005.
- 178 M. R. Barzegari, A. Alemdar, Y. Zhang and D. Rodrigue, *Polym. Polym. Compos.*, 2013, **21**, 357–366.
- 179 M. R. Barzegari, A. Alemdar, Y. Zhang and D. Rodrigue, *Polym. Compos.*, 2012, **33**, 353–361.
- 180 C. Pouteau, S. Baumberger, B. Cathala and P. Dole, C. R. Biol., 2004, 327, 935–943.
- 181 C. Pouteau, P. Dole, B. Cathala, L. Averous and N. Boquillon, *Polym. Degrad. Stab.*, 2003, 81, 9.
- 182 W. Thielemans and R. P. Wool, *Biomacromolecules*, 2005, 6, 1895–1905.
- 183 W. Thielemans and R. P. Wool, *Polym. Compos.*, 2005, 26, 695–705.
- 184 F. L. Digabel and L. Averous, *Carbohydr. Polym.*, 2006, 66, 537–545.
- 185 C. G. Sanchez and L. A. E. Alvarez, *Angew. Makromol. Chem.*, 1999, 272, 65–70.
- 186 P. Alexy, B. Kosikova, G. Crkonova and A. Gregorova, J. Appl. Polym. Sci., 2004, 94, 1855–1860.

- 187 G. Toriz, F. Denes and R. A. Young, *Polym. Compos.*, 2002, 23, 806–813.
- 188 S. Sahoo, M. Misra and A. K. Mohanty, *Composites, Part A*, 2011, **42**, 1710–1718.
- 189 S. Sahoo, M. Misra and A. K. Mohanty, J. Appl. Polym. Sci., 2013, 127, 4110–4121.
- 190 M. Canetti and F. Bertini, e-Polymers, 2009, 49, 1-10.
- 191 H. P. S. A. Khalil, M. M. Marliana and T. Alshammari, *Bioresource*, 2011, 6, 5206–5223.
- 192 Q. Yin, W. Yang, C. Sun and M. Di, *Bioresource*, 2012, 7, 5737–5748.
- 193 M. A. Rahman, D. De Santis, G. Spagnoli, G. Ramorino, M. Penco, V. T. Phuong and A. Lazzeri, *J. Appl. Polym. Sci.*, 2013, **129**, 202–214.
- 194 B. Košíková, V. Demianová and M. Kačuráková, *J. Appl. Polym. Sci.*, 1993, **47**, 1065–1073.
- 195 S. Xiao, J. Feng, J. Zhu, X. Wang, C. Yi and S. Su, *Appl. Polym. Sci.*, 2013, 1308–1312.
- 196 W. K. El-Zawawy, M. M. Ibrahim, M. N. Belgacem and A. Dufresne, *Mater. Chem. Phys.*, 2011, **131**, 348–357.
- 197 G. Stiubianu, M. Cazacu, M. Cristea and A. Vlad, *J. Appl. Polym. Sci.*, 2009, **113**, 2313–2321.